



Facilities Management's Goals

- **Goal 1 Continuously Improve Operation of Campus Facilities**
- **Goal 2 Create a Reliable and Sustainable Physical Infrastructure**
- **Goal 3 Foster a Customer Focused Organization**
- **Goal 4 Recruit, Develop, and Retain Quality Employees**
- **Goal 5 Promote Good Stewardship**




"When a team outgrows individual performance and learns team confidence, excellence becomes a reality.

-- Joe Paterno

GOAL #1

Continuously Improve Operations of Campus



GOAL #1 – Continuously Improve Operations of Campus Facilities

Objective: 1.1: Improve Labor Availability
Tactic: 1.1.1: Maintain "Wrench" Time at 70%

ACTION PLAN

Actions Planned

- 1. Daily assignment; coordinating and monitoring of work effort.
- 2. Continue assignment of lead technician in absence of supervisor.
- 3. Supervisors and Managers weekly assignment; "Manage by Walking around."
- 4. Continue to work with Zones and Shops to increase efficiencies.
- 5. Work with FBO and FIS to select company for the RFP "Work Order Process Improvement"

Actions Completed

- 1. PILOT PROGRAM: Checks and balances for all reimbursable work orders using hard copy spreadsheet
- 2. Weekly review of work assignment completion.
- 3. Work with FBO and FIS to finalize RFP "Work Order Process Improvement"
- 4. Completed initial training in all Zones "Operating like a business."
- 5. Adjusted break schedule to maximize efficiency.

Lead F. O.

GOAL #1 – Continuously Improve Operations of Campus Facilities

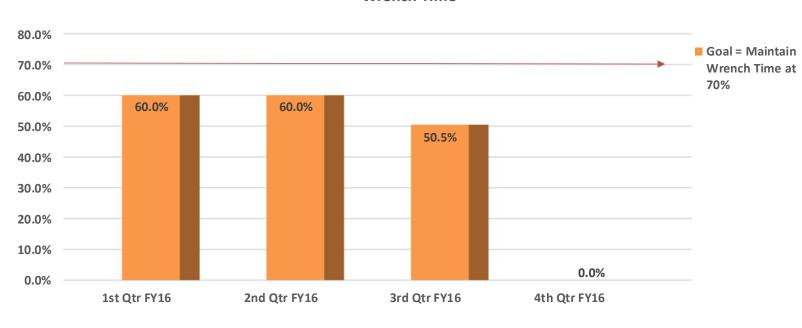
Objective: 1.1: Improve Labor Availability
Tactic: 1.1.1: Maintain "Wrench" Time at 70%

Measure: Hours (total hours charged to work requests divided by total hours recorded)

Lead: Facilities Operations

Balanced Scorecard Category: Internal Business Process

Wrench Time





GOAL #1 - Continuously Improve Operations of Campus Facilities

Objective: 1.2: Improve Logistics Efficiency

Tactic: 1.2.1: Improve Non-stock on-time delivery to 95%

Tactic: 1.2.2: Reduce Average Non-stock Requisition to Receipt Time to 3.5 Days

ACTION PLAN

Actions Planned

- 1. Continue to identify items that have been repeatedly ordered as non-stock items to become stock items; continue to streamline existing stock inventory.
- Monitor daily tracking of long lead items and spikes in usage (historically the main causes for inability to fill).
- 3. Continue to send out daily email reminders for approvers (Supervisors, Admins and Managers).
- 4. Monitor the requisition to PO processing time and discuss weekly.
- 5. Pilot program for Google Group email notification.

Actions Completed

- 1. Assigned additional approvers to help expedite the process.
- 2. Streamlined stock inventory

Lead F. O.

GOAL #1 – Continuously Improve Operations of Campus Facilities

Objective: 1.2: Improve Logistics Efficiency

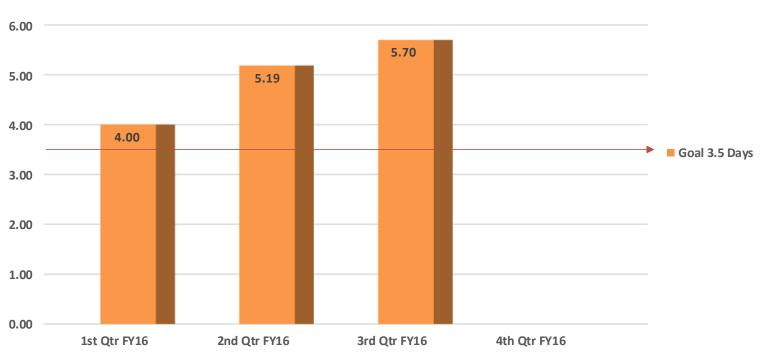
Tactic: 1.2.2: Reduce Average Non-stock Requisition to Receipt Time to 3.5 Days

Measure: Average Days from requisition to receipt (SDI KPI – Non-stock Requisition to Receipt Time)

Lead: Facilities Operations

Balance Scorecard Category: Internal Business Process

Reduce Average Non-stock Requisition to Receipt Time





GOAL #1 – Continuously Improve Operations of Campus Facilities

Objective: 1.3: Improve Work Request Process

Tactic: 1.3.1: Decrease Number of Work Orders Over 14 Days Old by 15%

Tactic: 1.3.2: Decrease Work Request Cycle Time by 10%

Measure: Hours from Work Request Submitted to Work Complete (APPA Benchmark)

ACTION PLAN

Actions Planned

- Bi-weekly review of recurring services and scheduled services currently being completed using PM work request.
- 2. Emphasize Facilities Operations OP-16 Timely and Accurate Handling/Processing of WRs; adjust work flow process for efficiency.
- 3. Weekly meeting with Zone Supervisors to monitor 30 Day Report.
- 4. Continue to communicate work order priorities (Quarterly Customer, Building Liaison and specific College Meetings); implemented Sept 2015.
- 5. Supervisors meeting with technicians on a daily basis.
- 6. Finalize work flow diagram
- 7. Continue to identify key players in work flow management.
- 8. Identify ways to maximize utilization of ARCHIBUS.

Actions Completed

- 1. Reduced active work orders on 30 Day Report by 30%.
- 2. Identified key players in work flow management.

Lead F. O.

GOAL #1 – Continuously Improve Operations of Campus Facilities

Objective: 1.3: Improve Work Request Process

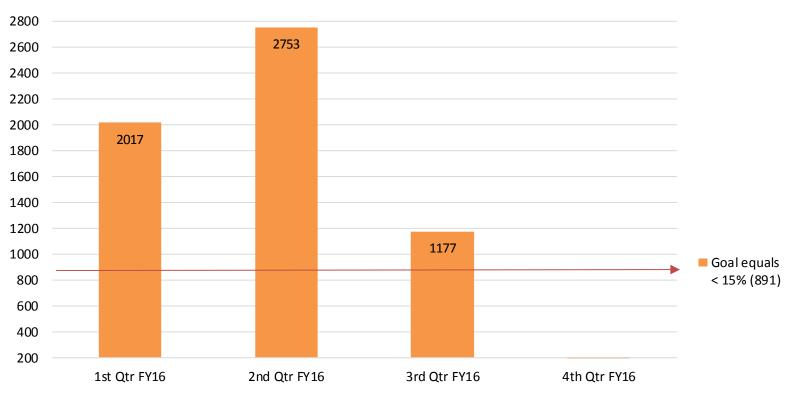
Tactic: 1.3.1: Decrease Number of Work Orders Over 14 Days Old by 15%

Measure: Number of open reactive work orders over 14 Days from request (excluding scheduled work orders)

Lead: Facilities Operations

Balance Scorecard Category: Customer Perspective

Number of Work Orders Over 14 Days





Lead F. O.

GOAL #1 - Continuously Improve Operations of Campus Facilities

Objective: 1.3: Improve Work Request Process

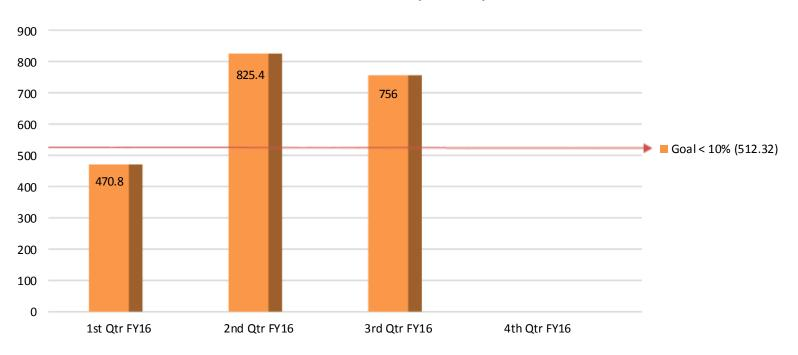
Tactic: 1.3.2: Decrease Work Request Cycle Time by 10%

Measure: Hours from Work Request Submitted to Work Complete (APPA Benchmark)

Lead: Facilities Operations

Balance Scorecard Category: Customer Perspective

Decrease Work Request Cycle Time





Lead BES

GOAL #1 – Continuously Improve Maintenance and Operations

Objective: 1.4: Improve BES Processes

Tactic 1.4.1: Achieve APPA Level 2 in 98% of Buildings

ACTION PLAN

Actions Completed

 Full utilization of Daily Logs via Google Forms by Zone Supervisors and Lead Technicians (2/2016)

Actions Planned

- Implement new quarterly self-audit process in ARCHIBUS Monthly inspection of PMs per building (5/2016)
- Update Hiring Process/Flow Chart (5/2016)
- Develop BES&R internal web-based portal working with NiCole Lynch and Frank Stewart (5/2016)
- Attend Workloading Training (6/2016)
- Workload McEniry building (8/2016)
- Implement cleaning for Health Model with zones (8/2016)
- Implement In-service training curriculum and matrix (12/2016)
- Develop Standard Operating Procedures Manual (SOP) for BES&R (ongoing)

Lead BES

GOAL #1 – Continuously Improve Maintenance and Operations of the Campus

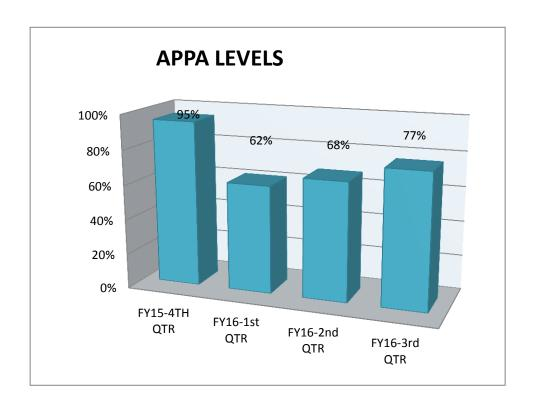
Objective: 1.4: Improve BES Processes

Tactic 1.4.1: Achieve APPA Level 2 in 98% of Buildings

Measure: Percentage of buildings meeting APPA Level 2 cleanliness standards during quarterly inspection (APPA Benchmark)

Lead: Building Environmental Services

Balanced Scorecard Category: Customer Perspective



Percentage = 77%

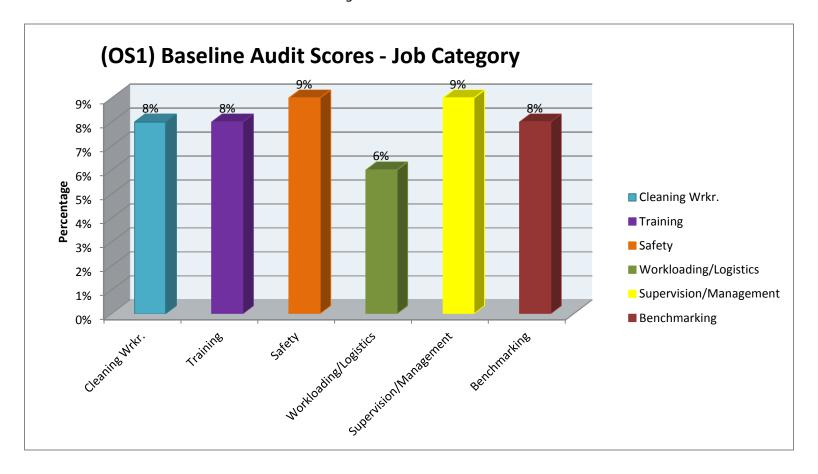


Lead BES

GOAL #1 – Continuously Improve Maintenance and Operations

Objective: 1.4: Improve BES Processes

Tactic 1.4.1: Achieve APPA Level 2 in 98% of Buildings

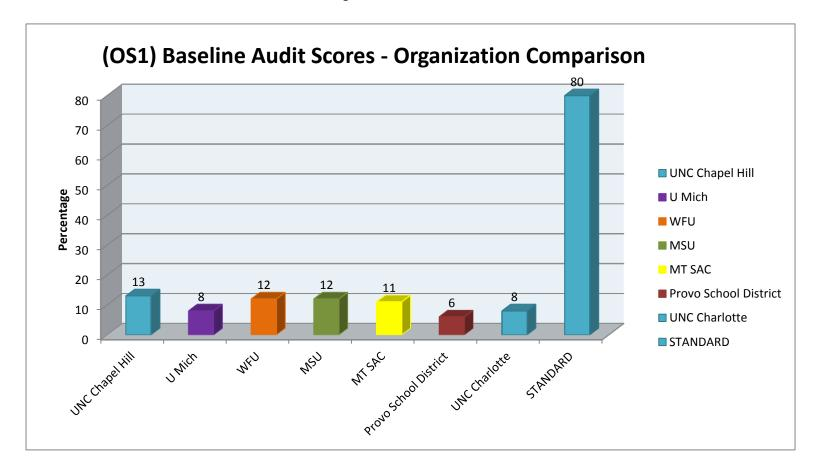


Lead BES

GOAL #1 – Continuously Improve Maintenance and Operations

Objective: 1.4: Improve BES Processes

Tactic 1.4.1: Achieve APPA Level 2 in 98% of Buildings



GOAL #1 - Continuously Improve Operation of Campus Facilities

Objective: 1.5: Improve Facility Systems Reliability

Tactic: 1.5.1: Improve Completion of Preventative Maintenance Work Requests to 90%

Tactic: 1.5.2: Decrease number of Unscheduled Equipment Replacement Projects to less than 2 incidents per quarter

Tactic: 1.5.3: Fewer than 5 unscheduled outages per quarter

Tactic: 1.5.4: Improve Ratio of Preventive/Predictive work requests to reactive request to 50%

ACTION PLAN

Actions Planned

- Reorganize PM Program
- 2. Complete conversion from old PM Module to new PM Module.
- 3. Continue expansion of PM Program and predictive maintenance program. Work with key customers.
- 4. Restructure the ARCHIBUS PM Equipment Manager module.
- 5. Meeting with customers to review and discuss PM implementation.
- 6. Continue to identify non-traditional equipment that requires PM
- 7. FCAP is identifying and prioritizing equipment conditions and needs, for replacement. This information is used to support CRDM projects.
- Continue to emphasize and update the Customer Handbook; get out and see the customer; swiftly and accurately report outages.

Actions Completed

- 1. Incorporated FCAP inspection process into CRDM and Daily Operations.
- 2. Hired PM Supervisor.

Lead F. O.

GOAL #1 - Continuously Improve Operations of Campus Facilities

Objective: 1.5: Improve Facility Systems Reliability

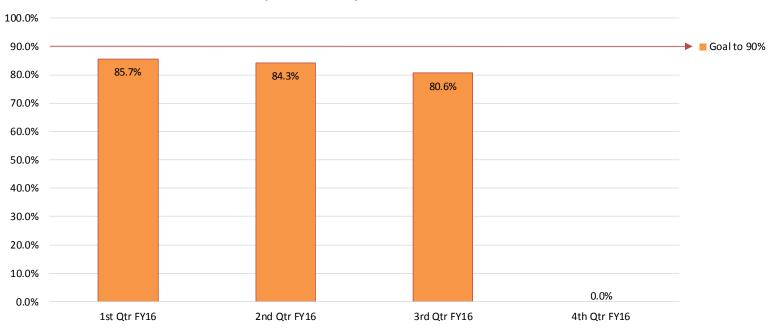
Tactic: 1.5.1: Improve Completion of Preventative Maintenance Work Requests to 90%

Measure: Percentage of Preventive Maintenance Work Requests Completed

Lead: Facilities Operations

Balance Scorecard Category: Internal Business Process

Improve Completion of PM Work Orders





GOAL #1 - Continuously Improve Operations of Campus Facilities

Objective: 1.5: Improve Facility Systems Reliability

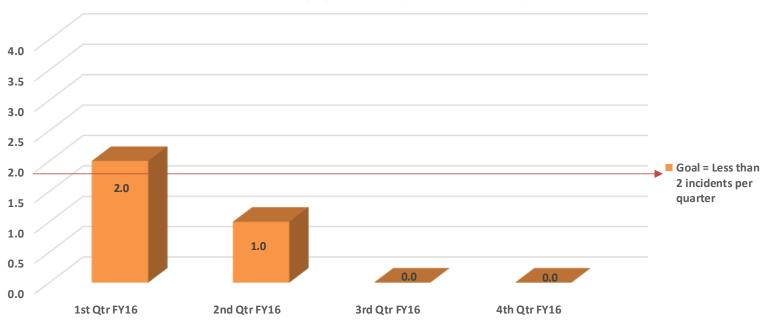
Tactic: 1.5.2: Decrease number of Unscheduled Equipment Replacement Projects to less than 2 incidents per quarter

Measure: Number of Unscheduled Equipment Replacement Projects

Lead: Facilities Operations

Balance Scorecard Category: Internal Business Process

Unscheduled Equipment Replacement Projects





Lead F. O.

GOAL #1 - Continuously Improve Operations of Campus Facilities

Objective: 1.5: Improve Facility Systems Reliability

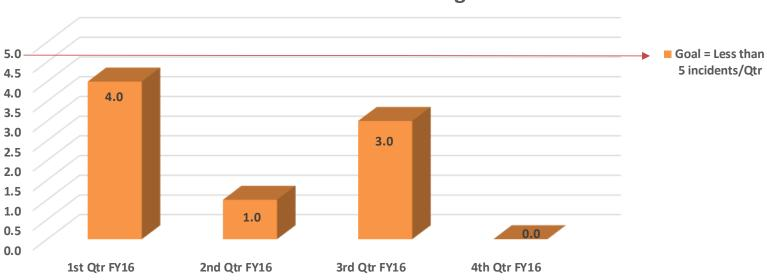
Tactic: 1.5.3: Fewer than 5 unscheduled outages per quarter

Measure: Number of Occurrences; Electric, Water, Sewer, HVAC, (Roofs, Lots, Decks, Roads measured separately).

Lead: Facilities Operations

Balance Scorecard Category: Customer Perspective

Unscheduled Outages





GOAL #1 – Continuously Improve Operations of Campus Facilities

Objective: 1.5: Improve Facility Systems Reliability

Tactic: 1.5.4: Improve Ratio of Preventive/Predictive work requests to reactive request to 50%

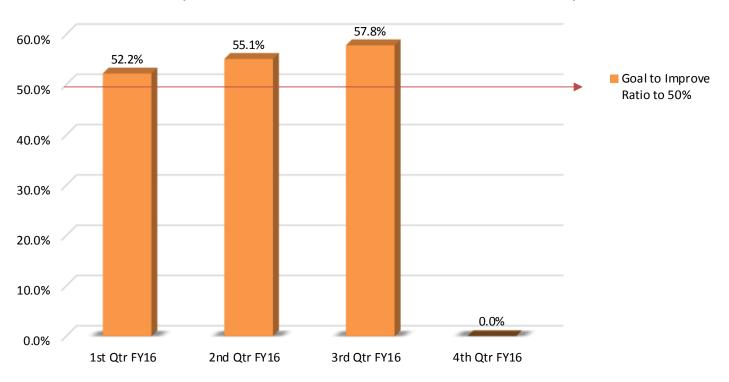
Measure: Percentage (Number of completed reactive work requests divided by total number of completed work requests including PM and

Predictive work requests) (APPA Benchmark)

Lead: Facilities Operations

Balance Scorecard Category: Customer Perspective

Improve Ratio of Preventive/Predictive Work Requests







molementation

Great leaders help their people see how they can directly impact the company's objectives and their own personal goals.

Chip Conley

GOAL #2

Create a Reliable and Sustainable

Physical Infrastructure

GOAL #2 – Create a Reliable and Sustainable Physical Infrastructure

Objective: 2.1 Maximize Facilities Management Effectiveness and Efficiency through Information Technology

Tactic: 2.1.1 Complete 40% of the Facilities Management Five-Year Technology Plan

ACTION PLAN

Actions Planned:

- 1. Complete final phase of Open Options Script Improvements for Blackboard Data Pull by May 16, 2016.
- 2. Complete Pull API for SDI Enhancements by April 30, 2016.
- 3. Finalize All Testing and Go Live with GIS Outages/Construction Notifications by May 30, 2016.
- 4. Finalize Building Automation Niagara N4 Template by May 30, 2016.
- 5. Complete Building Wayfinding System Proof of Concept by June 30, 2016.
- 6. Complete and Finalize End of year Projects / Invoicing by June 5th.
- 7. Finalize FY Building Automation System Building upgrade projects by June 1, 2016.
- 8. Complete all Wireless Radio Repairs by June 1, 2016.
- 9. Schedule & Roll Out approximately 100 BA-Funded Computer Replacements by July 30, 2016.
- 10. Transition off of Agentry to ARCHIBUS mobile by June 30, 2016.

GOAL #2 – Create a Reliable and Sustainable Physical Infrastructure

Objective: 2.1 Maximize Facilities Management Effectiveness and Efficiency through Information Technology

Tactic: 2.1.1 Complete 40% of the Facilities Management Five-Year Technology Plan

ACTION PLAN

Actions Completed:

- 1. Completed and Deployed Mobile Recycling project.
- 2. Finalized Real Estate Updates.
- 3. Went Live with Motor Fleet Options and Motor Fleet Moodle2 Customer Training portal updates.
- 4. Finalize Real Estate Lease application updates.
- 5. Complete SDI Enhancements and Worked with SDI and FO to Identify Billing and Document Trend Issues for resolution.
- 6. Completed Niagara Training for Building Automations Niagara (N4).

FM Prioritized Projects - FY16

- 1. ARCHIBUS Real Estate Leases and Suites –Completed Feb 2016
- 2. Access and Key Management Roll over; Estimated Completion Jun 2016
- **3. FO Refrigeration Asbestos** Estimated Completion May 2016
- 4. Motor Fleet Options Updates Completed Feb 2016
- 5. Mobile Recycling Roll over; Completed Mar 2016
- 6. Mobile BES Equipment Survey Roll over; Completed Apr 2016
- 7. Mobile Space Survey Roll over; Completed Dec 2015
- 8. Mobile Map Utilities Field Units Roll Over; Completed Nov 2015
- 9. GIS Departmental Map Search New Estimated Completion May 2016
- 10. ARCHIBUS Moodle 2 Training Motor Fleet, Project & Customer Estimated Completion June 2016
- 11. NVR Upgrade Phase 2 Estimated Completion Apr 2016
- 12. GIS Construction Outage Alerts/Notifications New Estimated Completion June 30, 2016
- 13. GIS Wayfinding Digital Signage System New Estimated Completion June 2016
- **14. FCAP Mobile** Estimated Completion May 2016
- 15. JIRA FIS Project Management Completed Apr 2016
- **16. Building Automation System (BAS) Website Updates** Estimated Completion May 2016
- 17. ARCHIBUS Mobile Proof of Concept Roll over; Completed Oct 2015
- **18.** BIM Belk Gym Roll over; Completed Dec 2015
- 19. GIS Space Mgmt. Set Up Roll Over; Completed Feb 2016
- 20. SDI Enhancements Roll Over; New Estimated Completion May 2016
- **21. Neo Terra Radio** New Estimated Completion Apr 2016
- **22. ARCHIBUS Shibboleth** Estimated Completion May 15, 2016
- 23. Open Options Scripting Updates New Estimated Completion June 1, 2016
- **24. End of Year BAS Projects** Estimated Completion June 2016
- 25. FY Radio System Repairs Estimated Completion June 2016

Projects Moved to FY17

- 1. ImageNOW Phase 2: Capital
- 2. Mobile PM & WR for IPad
- 3. GIS Master Plan Map
- 4. ARCHIBUS Work Order Process Reinvention Support
- 5. ARCHIBUS Upgrade
- 6. ARCHIBUS Testing Framework
- 7. ARCHIBUS Training Workflow

GOAL #2 – Create a Reliable and Sustainable Physical Infrastructure

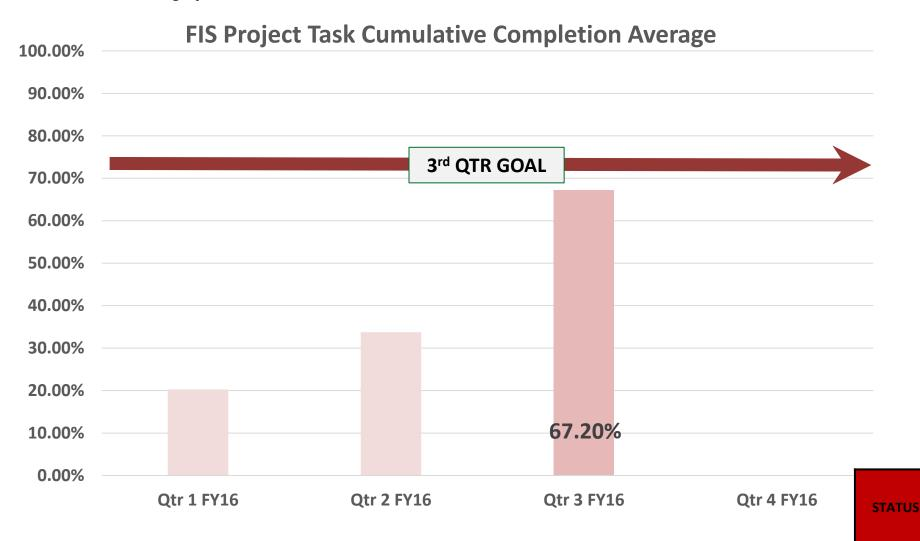
Objective: 2.1 Maximize Facilities Management Effectiveness and Efficiency through Information Technology

Tactic: 2.1.1 Complete 40% of the Facilities Management Five-Year Technology Plan

Measure: Percent Completion of Five-Year Technology Projects

Based upon Cumulative Average of Project Completion

Balanced Scorecard Category: Internal Business Processes



Lead FIS

GOAL #2 – Create a Reliable and Sustainable Physical Infrastructure

Objective: 2.1 Maximize Facilities Management Effectiveness and Efficiency through Information Technology

Tactic: 2.1.1 Complete 40% of the Facilities Management Five-Year Technology Plan

Measure: Percent Completion of Five-Year Technology Projects

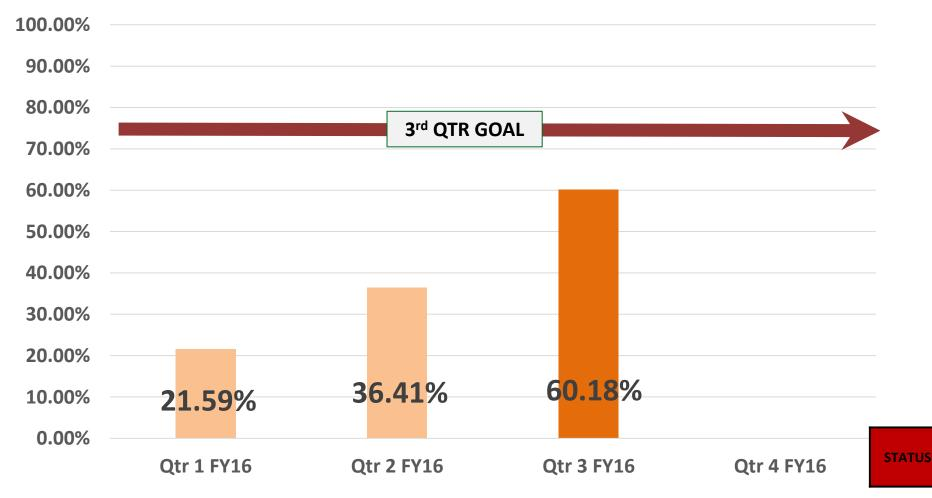
Based upon Cumulative Average of Project Completion

Balanced Scorecard Category: Internal Business Processes

FIS Weighted Project Completion Average

Lead

FIS



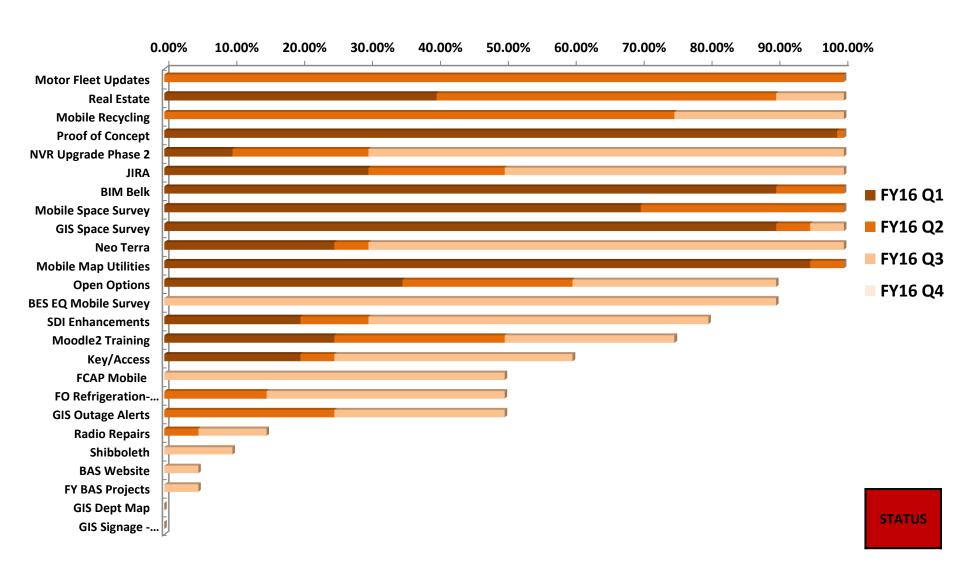
Tactic: 2.1.1 Complete 40% of the Facilities Management Five-Year Technology Plan

Measure: Percent Completion of Five-Year Technology Projects

Project Status Completion Percentage

Balanced Scorecard Category: Internal Business Processes

Objective:





GOAL #2 – Create a Reliable and Sustainable Physical Infrastructure

Objective: 2.2: Improve Informal Project Design and Construction Process

Lead: Design Services

Balanced Scorecard Category: Customer

Tactic 2.2.1: 95% of All Construction Projects Meet Scheduled Beneficial Occupancy Date (BOD)

Measure: Percentage (Number of Construction Projects completed on or before delivery date divided by total number of project completed.)

Tactic 2.2.2: Review Project Capacity - Goal 250 projects per year.

Measure: Number of Projects Completed (Annual Goal)

ACTION PLANS FOR IMPROVEMENT

NEW IMPROVEMENTS

Reduce and Eliminate Paper Processes – Requires interface assistance with FIS:

- > Convert Scope & Budget to format in ARCHIBUS similar to Estimating Workbook.
 - ✓ Timeline: FY16 QTR 2 DESIGN SERVICES TESTING PHASE IS NOW ONGOING

Customer Orientation for Design Services Processes and ARCHIBUS Design Services Project Management:

> Customer meetings to help our Customers understand our processes – Project entry, approvals, timelines, SCO, etc.

✓ Timeline: **FY17 QTR 1 – FY17 QTR 4 – Work In Progress**

ONGOING IMPROVEMENTS

> Continue ongoing efforts to assign Classroom Capacity and provide ADA egress information per building.



GOAL #2 – Create a Reliable and Sustainable Physical Infrastructure

Objective: 2.2: Improve Informal Project Design and Construction Process

Current Status 95.6% Annual Goal 95.0% QTR 3 Status 90.9% Lead -Design Services

Lead: Design Services

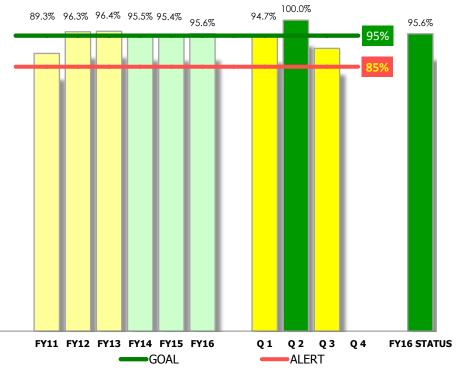
Balanced Scorecard Category: Customer

Tactic 2.2.1: 95% of All Construction Projects Meet Scheduled Beneficial Occupancy Date (BOD)

Measure: Percentage (Number of Construction Projects completed on or before delivery date divided by total number of project completed.)

95% of All Construction Projects Meet Scheduled Beneficial Occupancy Date (BOD)

QUARTERLY REVIEW	No. Of Projects	Projects Occupied by scheduled date	Projects not Occupied by scheduled date	Percent
FY11	224	200	24	89.3%
FY12	240	231	9	96.3%
FY13	139	<i>134</i>	5	96.4%
FY14	221	211	10	95.5%
FY15	216	206	10	95.4%
FY16	68	<i>65</i>	3	95.6%
Q 1	19	18	1	94.7%
Q 2	27	27	0	100.0%
Q 3	22	20	2	90.9%
Q 4	0	0	0	0.0%
				07.40/
FY16 STATUS	68	65	3	95.6%



Lead Facilities Planning

GOAL #2 - Create a Reliable and Sustainable Physical Infrastructure

Objective 2.3: Develop a Comprehensive Capital Renewal/Deferred Maintenance (CRDM) Program

Tactic 2.3.1: Refine FCI tracking method to illustrate changes over time (by quarter) and use this information as a tool for recommending projects to improve campus FCI by 5% NLT July 2016.

Lead: Facilities Planning

Balanced Scorecard Category: Internal Business Process

ACTION PLAN

- Continue to update CRDM data (ongoing)
- Integrate feedback from users of map and master list (ongoing)
- Update FCI tracker by building to capture FCAP changes and project completions to calculate movement in FCI (ongoing)
- Provide status and recommendations to attain a 5% improvement (July 2016)

STATUS

GOAL #2 - Create a Reliable and Sustainable Physical Infrastructure

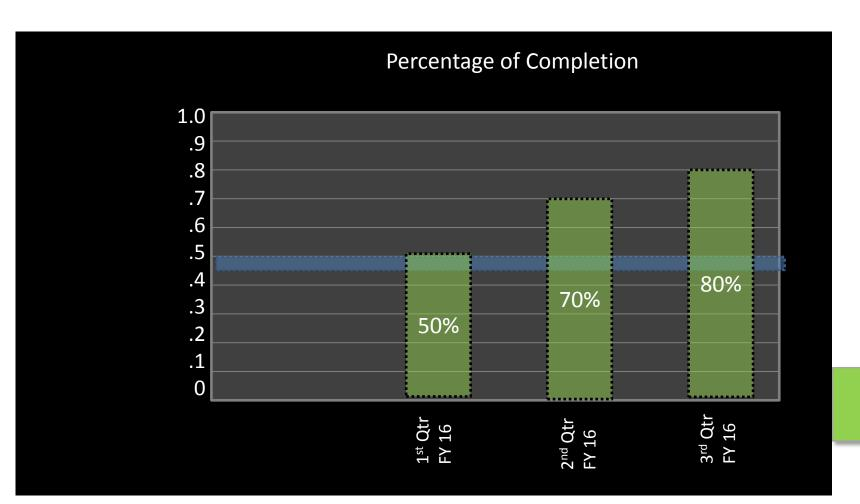
Objective 2.3: Develop a Comprehensive Capital Renewal/Deferred Maintenance (CRDM) Program

Tactic 2.3.1: Refine FCI tracking method to illustrate changes over time (by quarter) and use this information as a tool for recommending projects to improve campus FCI by 5% NLT July 2016.

Measure: Average Building FCI for campus

Lead: Facilities Planning

Balanced Scorecard Category: Internal Business Process



Lead Facilities Planning

GOAL #2 - Create a Reliable and Sustainable Physical Infrastructure

Objective 2.5: Improve the Capital Planning and Design Process

Tactic 2.5.1: Develop Lifecycle cost analysis and funding process for capital projects (Action Plan only)

Lead: Facilities Planning

Balanced Scorecard Category: Internal Business Process

ACTION PLAN

- Actions Planned:
 - Sustain current process of completing Operating Budget sheets for new projects
 - Complete studies related to future Capital projects, Belk Pool Study, Friday Settlement Issue, Light Rail Circulation Study, and Craver and Mary Alexander Road Intersection Sector Study - future building site cost analysis (proposed Science site)

STATUS

GOAL #2 – Create a Reliable and Sustainable Physical Infrastructure

Objective	2.5	Improve the Capital Planning and Design Process	
Tactic 2.5.2 90% of designers under contract within 120 days of the Project posting		90% of designers under contract within 120 days of the Project posting in CAPSTAT	
	2.5.3	90% of Designs complete by the scheduled completion date	
	2.5.4	90% of designs complete within design budgeted fee	

ACTION PLAN

Actions Completed

• Design completed within original fee: Belk Track Resurfacing, Campus Generators, Campus Infrastructure Renewal Atkins, East Village Utilities, RDH Renovations

Actions Planned

- PMs, prior to executing the design agreement, arrange a meeting between capital projects, design team, and user group to plan / agree on a design production schedule to be reflected in the designer's agreement.
- Baseline (BL) schedules accurate, used weekly by PMs & CMs
- PMs print project budget / financial sheets. Have them on hand for all design meetings. PMs must know their project authorization, current source of funding, available balances.
- Develop a standardized design meeting agenda and make budget, contingency, scope creep, and design production schedule required topics for updating the project team.
- Report monthly to AVC FM status of changes relating to designer fees, scope creep, schedule misses, etc...
- Protect contingency limit uses for unforeseen conditions, inflation.
- Hire one project manager.



GOAL #2 – Create a Reliable and Sustainable Physical Infrastructure

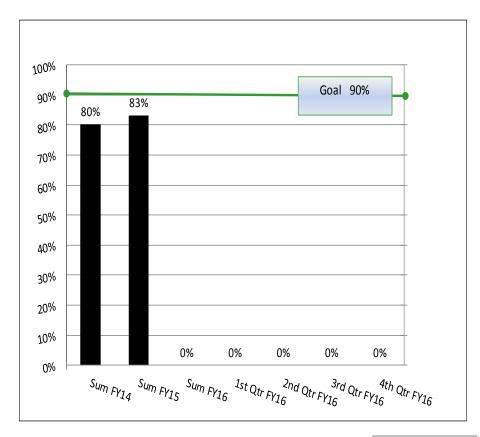
Objective 2.5 Improve the Capital Planning and Design Process

Tactic 2.5.2 90% of designers under contract within 120 days of the Project posting in CAPSTAT

Measure: Percentage of designers under contract within 120 days.

Balanced Scorecard Category: Internal Business Process

STRATEGIC REVIEW by Fiscal Year (July-June)	No. of projects authorized in Capstat	under contract	Designer not under contract w/in 120 days	under contract
Summary FY-14	7	4	1	80%
Summary FY-15	7	5	1	83%
Summary FY-16	0	0	0	N/A
1st Qtr. FY-16	0	0	0	N/A
2nd Qtr. FY-16	0	0	0	N/A
3rd Qtr. FY-16	0	0	0	N/A
4th Qtr. FY-16	0	0	0	



Status



GOAL #2 – Create a Reliable and Sustainable Physical Infrastructure

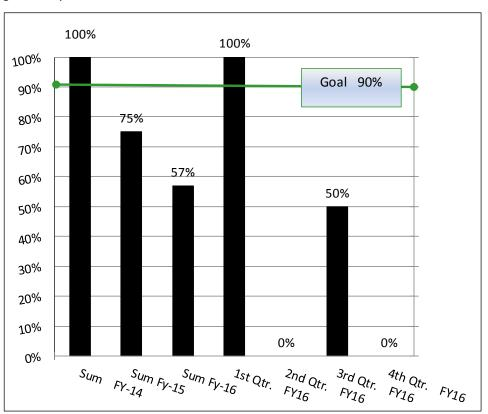
Objective 2.5 Improve the Capital Planning and Design Process

Tactic 2.5.3 90% of designs complete by the scheduled completion date

Measure: Percentage of designs completed on or before the original completion time

Balanced Scorecard Category: Internal Business Process

STRATEGIC REVIEW by Fiscal Year (July-June)	No. of projects completed by scheduled	#not completed by scheduled time	% Designs complete by completion time
Summary FY-14	8	0	100%
Summary FY-15	3	1	75%
Summary FY-16	4	3	57%
1st Qtr. FY-16	1	0	100%
2nd Qtr. FY-16	0	0	N/A
3rd Qtr. FY-16	3	3	50%
4th Qtr. FY-16	MCC00000000000000000000000000000000000	600000000000000000000000000000000000000	





Lead Capital

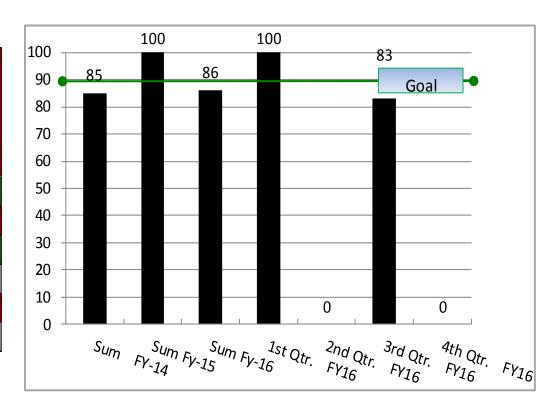
GOAL #2 – Create a Reliable and Sustainable Physical Infrastructure

Objective2.5Improve the Capital Planning and Design ProcessTactic2.5.490% of designs complete within design budgeted fee

Measure: Percentage of designs completed within the original design contract amount

Balanced Scorecard Category: Internal Processes

REVIEW by Fiscal	# of designs with original budgeted fee	complete not	% Designs not complete w/in budgeted fee
Summary FY-14	6	1	85%
Summary FY-15	3	0	100%
Summary FY-16	6	1	86%
1st Qtr. FY-16	1	0	100%
2nd Qtr. FY-16	0	0	N/A
3rd Qtr. FY-16	5	1	83%
4th Qtr. FY-16			





GOAL #2 – Create a Reliable and Sustainable Physical Infrastructure

Objective	2.6	Improve the Capital Construction Process		
Tactic	2.6.1	90% of capital construction Projects completed on time		
	2.6.2	95% of Capital Projects completed within the original construction contract amount or		
		Guaranteed Maximum Price (GMP) plus 3% new construction 5% renovation (contingency)		

ACTION PLAN

Actions Complete

- Campus WiFi
- Actions Planned
- CMs keep <u>baseline</u> schedules <u>current</u> & refer to them regularly, focus on design and construction end dates.
- PMs & CMs discuss schedule (baseline & current) with end users, designers & contractors
- Inform designers and contractors of each other's contractual schedule dates
- PMs & CMs maintain & print project budgets & account reports monthly (have at all project meetings)
- PMs share budgets with AVC and end users.
- Hold contingency for unforeseen conditions, project requirements, inflation, etc.
- Manage construction scope creep

Lead Capital

GOAL #2 – Create a Reliable and Sustainable Physical Infrastructure

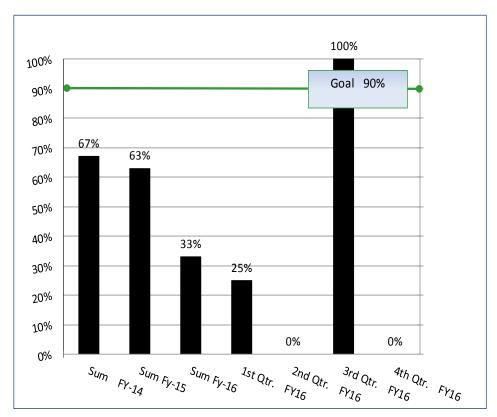
Objective 2.6 Improve the Capital Construction Process

Tactic 2.6.1 90% of capital construction Projects completed on time

Measure: Percentage of construction projects completed on or before the contract completion date (CCD)

Balanced Scorecard Category: Customer Perspective

STRATEGIC REVIEW by Fiscal Year (July-June)	# completed on schedule	not completed on schedule	% completed on time
Summary FY-14	6	3	67%
Summary FY-15	5	3	63%
Summary FY-16	2	4	33%
1st Qtr. FY-16	1	3	25%
2nd Qtr. FY-16	0	1	0%
3rd Qtr. FY-16	1	0	100%
4th Qtr. FY-16			





Lead Capital

GOAL #2 – Create a Reliable and Sustainable Physical Infrastructure

Objective 2.6 Improve the Capital Construction Process

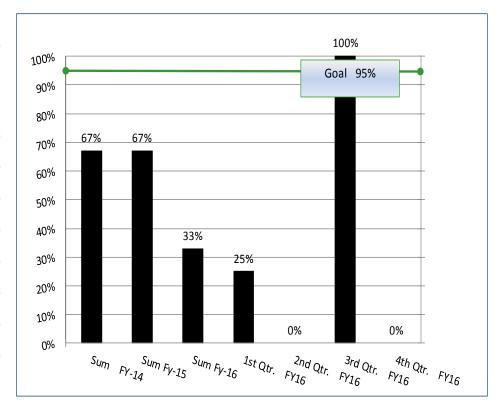
Tactic 2.6.2 95% of Capital Projects completed within the original construction contract amount or

Guaranteed Maximum Price (GMP) plus 3% new construction 5% renovation (contingency)

Measure: Percentage of projects completed within the original contract amount or GMP plus 3% (contingency).

Balanced Scorecard Category: Internal Business Process

STRATEGIC REVIEW by Fiscal Year (July-June)	# completed on schedule	not completed on schedule	% completed on time
Summary FY-14	6	3	67%
Summary FY-15	4	2	67%
Summary FY-16	2	4	33%
1st Qtr. FY-16	1	3	25%
2nd Qtr. FY-16	0	1	0%
3rd Qtr. FY-16	1	0	100%
4th Qtr. FY-16	000000000000000000000000000000000000000	000000000000000000000000000000000000000	







In business, the idea of measuring what you are doing, picking the measurements that count like customer satisfaction and performance... you thrive on that.

Bill Gates

GOAL #3

Foster a Customer Focused Organization





Objective 3.1: Continuously improve customer service/satisfaction

Tactic 3.1.1: Achieve overall customer satisfaction of 93% (proposed) for FM services.

Measure: Annual Customer Survey results: Percentage of customers selecting "fair, good or very good" with the statement:

"Overall I am satisfied with <the service> I received from Facilities Management"

Lead: Facilities Management Wide

Balanced Scorecard Category: Customer Perspective

ACTION PLAN FOR IMPROVEMENT

Customer Satisfaction Survey

Urban Institute to administer survey April 11 – 29, 2016.

Publicity/Public Relations:

- Campus Construction Reports*: Goal to prepare and distribute approx. every six weeks. Last one sent 12/21/15
- News Releases: Write and distribute through several media channels. Continual
 - > CID projects near completion, Lizotte appointed STAR tech advisor, 2015 Power Partner award, etc.
- Publicity documentation and analytics*: Will contact Cindy Tribucher and report annually.

Internal Communications:

- Intranet and Web Site Content review and user feedback. (note: level 0 security information) FIS and WAG
 meetings to be reinstated;
- Regularly scheduled communications meetings with BES and Operations
 - Bimonthly meetings for both with the first scheduled for January 22



GOAL #3 – Foster a Customer Focused Organization

Objective: 3.1: Continuously improve customer service/satisfaction

Tactic: 3.1.2: Decrease the Number of Hot/Cold Calls by 20%

Tactic: 3.1.4: 90% of Reactive Work Request Customers are satisfied or very satisfied

ACTION PLAN

Actions Planned

- Continue to work with customers; educate them on the UNCC Temperature Control Policy and monitor requests for accuracy
- 2. Continue to develop BAS Controls section and cross-train with Zones
- 3. Hire Lead BAS Technician (June 2016)
- 4. Continue to include Energy Manager in Bi-Weekly Operations' meetings
- 5. Continue daily monitoring of building temperatures within Zones.
- 6. Develop Utilities Team; hire Utility Manager and Retro Commissioning Supervisor (July 2016)
- 7. Working with Capital; Retro-commissioning 3 buildings(Cameron, McEniry, Smith) June 2016
- 8. Working with Capital; Mechanical Systems Upgrade Project (Kennedy)
- 9. Develop and implement customer follow-up plan

Actions Completed

- 1. Implemented daily monitoring of temperature using BAS and field verification.
- 2. Updated temperature policy
- 3. Improved condensate return for main Steam Plant

Lead F. O.

GOAL #3 – Foster a Customer Focused Organization

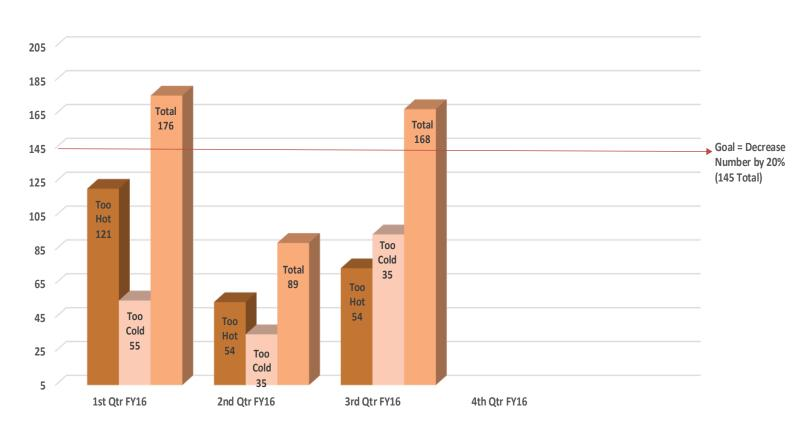
Objective: 3.1: Continuously improve customer service/satisfaction

Tactic: 3.1.2: Decrease the Number of Hot/Cold Calls by 20% **Measure:** Number of Hot/Cold Calls submitted on work requests

Lead: Facilities Operations

Balance Scorecard Category: Customer Perspective

Decrease the Number of Hot/Cold Calls





GOAL #3 – Foster a Customer Focused Organization

Objective: 3.1: Continuously Improve Customer Service/Satisfaction

Lead: Design Services

Balanced Scorecard Category: Customer

Tactic 3.1.3: 90% of Informal Project Customers are satisfied or very satisfied **Measure:** Results from ARCHIBUS – Design Services Projects Customer Survey

ACTION PLANS FOR IMPROVEMENT

ARCHIBUS - Design Services Customer Survey:

Actions taken by Members of the Design Services Team & Results of Actions:

- After project is complete, stop by and meet with Customer to review how the renovated space is performing.
 - More and more team members are taking this action.
- Keeping the communication lines open by email, phone and face to face works wonders.
 - ♦ Although email is efficient, we are finding some level of telephone and face to face interaction must occur.
- When possible, hold weekly meetings on job site to discuss progress with Customer.
 - ♦ This is proving to be widely accepted and very useful.



GOAL #3 – Foster a Customer Focused Organization

Objective: 3.1: Continuously Improve Customer Service/Satisfaction

Lead: Design Services

Balanced Scorecard Category: Customer

Tactic 3.1.3: 90% of Informal Project Customers are more than satisfied or satisfied

Measure: Results from Project Related Customer Surveys

90% of Informal Project Customers More than Satisfied or Satisfied with services received

Survey Totals by Fiscal Year	Number of Surveys issued	Number of Survey Responses	More than Satisfied	Satisfied	Less then Satisfied	Percent Satisfied
FY10	30	30	18	5	0	76.7%
FY11	33	33	24	6	2	90.9%
FY12	31	31	27	2	0	93.5%
FY13	22	22	18	3	0	95.5%
FY14	24	24	18	3	0	87.5%
FY15	117	41	35	3	0	92.7%
FY16	29	13	9	4	0	100%
1st Quarter	17	10	7	3	0	100%
2nd Quarter	12	3	2	1	0	100%
3rd	22	6	5	1	0	100%
4th Quarter						
3rd	22	6	RE	SPONSE RA	TE	27.3%



QTR 3

Status

100.0%

Lead -

Design

Services

Current

Status

100.0%

Annual

Goal

90.0%

Customers Comments:

PC is very willing to explore options and offer cost effective solutions.

PC is very attentive to detail; PC offers wise professional advice, and is always friendly.

Lead F. O.

GOAL #3 – Foster a Customer Focused Organization

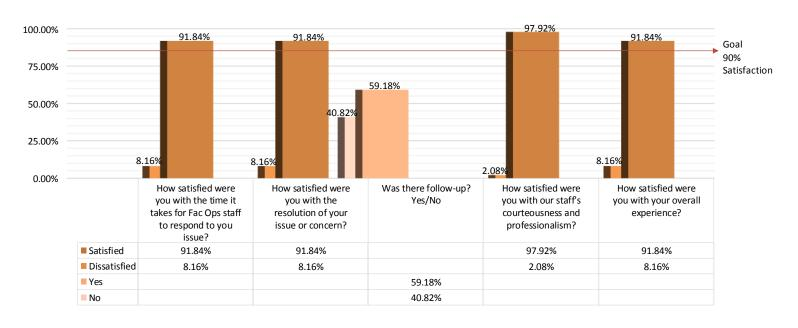
Objective: 3.1: Continuously improve customer service/satisfaction Tactic: 3.1.4: 90% of Reactive Work Request Customers are satisfied

Measure: Percent satisfied or very satisfied on SurveyShare email Survey Results

Lead: Facilities Operations

Balance Scorecard Category: Customer Perspective

Improve Customer Service Satisfaction





GOAL #3 Foster a Customer Focused Organization

Objective 3.1: Continuously improve customer service/satisfaction



Tactic 3.1.5: Build brand awareness **Measure:** Action Plan Only

Lead: Facilities Business Office - Communications **Balanced Scorecard Category:** Customer Perspective

ACTION PLAN FOR IMPROVEMENT

Customer Communication Initiatives (interrelated):

- Launch 2nd customer feedback interviews Late Fall 2016, Early Spring 2017
- External Marketing Campaign*: "Creating A Campus of Distinction"
 - > Signage This launched in February, 2015, and meetings with BES and FO to be scheduled.
 - > Solicit feedback/input from Directors Meetings to be scheduled to discuss potential expansion
- Customer Facing technology Meeting to be held February 9
 - > Communication plans and user testing assistance with Campus Map and CRDM Report.

Special Projects:

- Traffic communications committee (joint partnership with U. Communications):
 - Request guidance from AVC



Start with good people, lay out the rules, communicate with your employees, motivate them and reward them. If you do all those things effectively, you can't miss.

Lee lacocca

GOAL #4

Recruit, Develop, and Retain Quality Employees





GOAL #4 Recruit, Develop and Retain Quality Employees
Objective 4.1: Recruit a Qualified Workforce in a Timely Fashion

Tactic 4.1.1: Vacancy time of no longer than 80 calendar days – Nonexempt

Vacancy time of no longer than 120 calendar days - Exempt

Tactic 4.1.2: Reduce Number of Employees Terminated During Probationary Period to less than 5%

Lead: Facilities Business Office

Balanced Scorecard Category: Innovation & Learning

ACTION PLAN FOR IMPROVEMENT

- Increase the pool of qualified applicants and ensure a qualified, diverse applicant pool. As appropriate through
 June 30, 2016
- 2. Timely and efficient processing position management actions. As appropriate through June 30, 2016
- 3. Ensure FM maintains current on budgeted positions. As appropriate through June 30, 2016
- 4. Mandatory Targeted Selection for Supervisors. Ongoing
- 5. Updated Interview Guides. Ongoing.

GOAL #4 Recruit, Develop and Retain Quality Employees

Objective 4.1: Recruit a Qualified Workforce in a Timely Fashion

Tactic 4.1.1: Vacancy time of no longer than 80 calendar days – Nonexempt Vacancy time of no longer than 120 calendar days - Exempt

Measure: Days needed to fill vacant positions

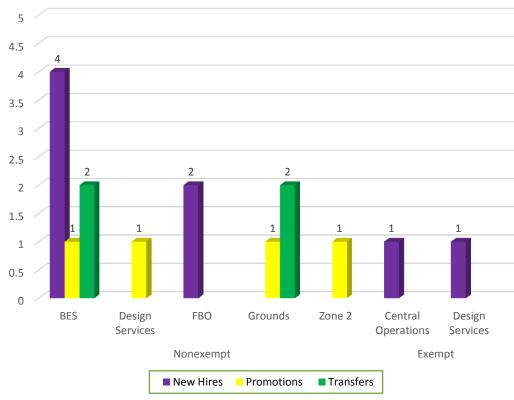
Lead: Facilities Business Office

Balanced Scorecard Category: Innovation & Learning

FM New Hire/ Promotion 3rd Quarter FY 2016



FM New Hires / Promotions per Department 3rd Quarter FY 2016



Lead

FBO

GOAL #4 Recruit, Develop and Retain Quality Employees

Objective 4.1: Recruit a Qualified Workforce in a Timely Fashion

Tactic 4.1.1: Vacancy time of no longer than 80 calendar days – Nonexempt

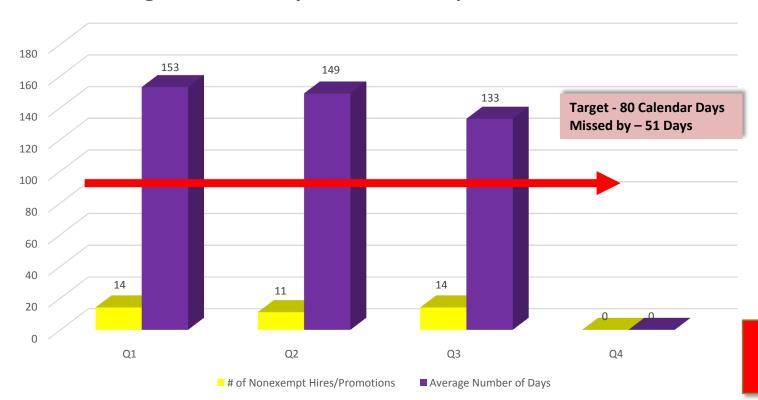
Vacancy time of no longer than 120 calendar days - Exempt

Measure: Days needed to fill vacant positions

Lead: Facilities Business Office

Balanced Scorecard Category: Innovation & Learning

Average Number of Days to Fill Nonexempt Vacancies - FY 2016



GOAL #4 Recruit, Develop and Retain Quality Employees

Objective 4.1: Recruit a Qualified Workforce in a Timely Fashion

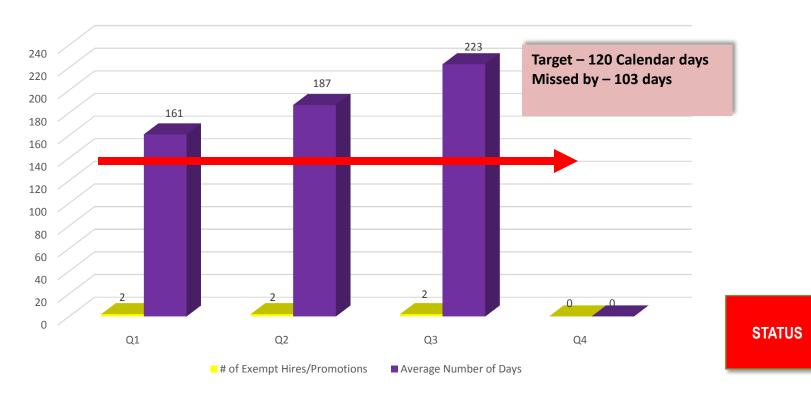
Tactic 4.1.1: Vacancy time of no longer than 80 calendar days – Nonexempt Vacancy time of no longer than 120 calendar days - Exempt

Measure: Days needed to fill vacant positions

Lead: Facilities Business Office

Balanced Scorecard Category: Innovation & Learning

Average Number of Days to Fill Exempt (Salaried) Vacancies - FY 2016



Lead

FBO

Facilities Management Strategic Planning Session – Third Quarter 2016 GOAL #4 Recruit, Develop and Retain Quality Employees

Objective 4.1: Recruit a Qualified Workforce in a Timely Fashion

Tactic 4.1.2: Reduce Number of Employees Terminated During Probationary Period to less than 5%

Measure:

Lead: Facilities Business Office

Balanced Scorecard Category: Innovation & Learning

ACTION PLAN FOR IMPROVEMENT

ONGOING AND CONTINUOUS - Through June, 2016

- 1) Maintain updated position descriptions
- 2) Work Plans
- 3) Probationary Period
- 4) Employee Evaluations
- 5) Employee relations documentation 3 causes for disciplinary action
 - a) Unsatisfactory job performance problems with quantity/quality of performance; not following procedure; timeliness; accuracy & absenteeism
 - **b)** Unacceptable personal conduct behavior, attitude (falsifying job application, theft, alcohol, refusing to accept assignment, betraying confidential info)
 - c) Grossly inefficient performance destroying state property, causing harm or loss of life, etc.

GOAL #4 Recruit, Develop and Retain Quality Employees

Objective 4.1: Recruit a Qualified Workforce in a Timely Fashion

Tactic 4.1.2: Reduce Number of Employees Terminated During Probationary Period to less than 5%

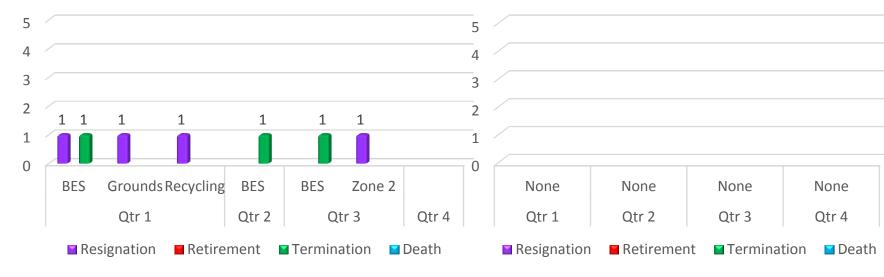
Measure: Percent Employees Separated before end of probationary period.

Lead: Facilities Business Office

Balanced Scorecard Category: Innovation & Learning

Separations by Department During Probation Nonexempt FY 2016

Separations by Department During Probation Exempt (Salaried) FY 2016





GOAL #4 Recruit, Develop and Retain Quality Employees

Objective 4.1: Recruit a Qualified Workforce in a Timely Fashion

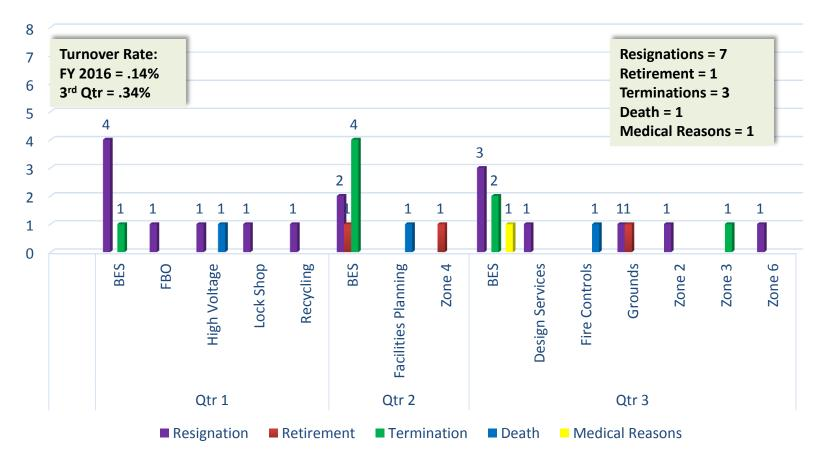
Tactic 4.1.2: Reduce Number of Employees Terminated During Probationary Period to less than 5%

Measure: Percent Employees Terminated before end of probationary period

Lead: Facilities Business Office

Balanced Scorecard Category: Innovation & Learning

Separations FY 2016 Nonexempt





GOAL #4 Recruit, Develop and Retain Quality Employees

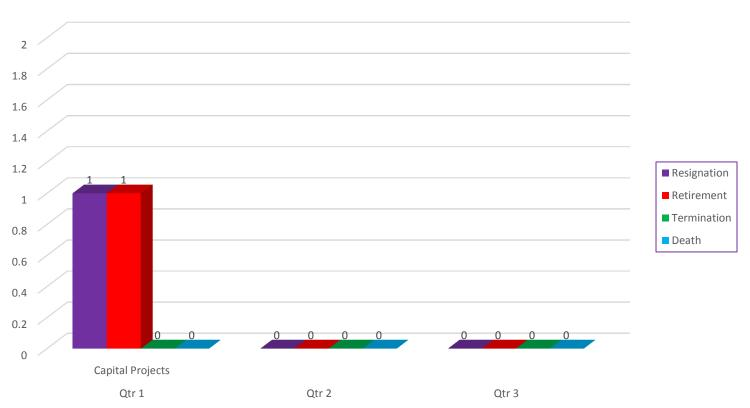
Objective 4.1: Recruit a Qualified Workforce in a Timely Fashion

Tactic 4.1.2: Reduce Number of Employees Terminated During Probationary Period to less than 5%	
Measure:	Percent Employees Terminated before end of probationary period

Lead: Facilities Business Office

Balanced Scorecard Category: Innovation & Learning

Separations FY 2016 Exempt



GOAL #4 Recruit, Develop and Retain Quality Employees

Objective 4.2: Improve Workforce Development

Tactic 4.2.1: Increase Supervisor/Manager Training to 40 hours/year

Tactic 4.2.2: Increase Employee Training to 20 hours/year

Lead: Facilities Business Office

Balanced Scorecard Category: Internal Business Process, Learning and Growth

ACTION PLAN FOR IMPROVEMENT

FM ACADEMY

Action: Increase training opportunities available to FM Employees Planned/Completed

Technical

-	Electrical Trouble Shooting & Preventive Maintenance	March 2016
_	Pump Repair & Maintenance	May 2016

<u>Safety</u>

_	Supervisor Safety Talks	Monthly
_	Winter Preparedness Expo (Dec 2015)	Completed

Leadership

-	APPA Leadership Academy – Level II	Feb 2016
-	APPA Leadership Academy – Level III	March 2016
-	APPA Supervisor Toolkit	June 2016
-	NEO redesign	June 2016
_	Cultural IQ Training	TBD

Externally Driven Initiatives

-	Niner Talent "Workplan" training	Jan 2016
_	Kronos training	As needed



GOAL #4 Recruit, Develop and Retain Quality Employees

Objective 4.2: Improve Workforce Development

Tactic 4.2.1: Increase Supervisor/Manager Training to 40 hours/year

Tactic 4.2.2: Increase Employee Training to 20 hours/year

Lead: Facilities Business Office

Balanced Scorecard Category: Internal Business Process, Learning and Growth

ACTION PLAN FOR IMPROVEMENT

Departmental Development

- Attend staff meetings with FO and BES to support L&D needs.
- Identify and source vendors for training delivery;
 - Focusing on areas of: Leadership, Technical, Administrative, Safety
- Communicate upcoming training events to FM employees;
- Review objective metrics with AVC for next FY.

Lending Library Initiative

- Review and update current procedures for use of library materials; expected release of procedures in April 2016.
- Working with FM Communication Officer on marketing/promotional strategy.

NEO Review and Revamp

- Develop and publish a new FM acronym guide for new employees;
 - As of March 31st:
 - Published to FM webpage
 - Included in FM-NEO materials
- Developing new FM NEO format to include Unit Directors and/or designee:
 - AVC briefed
 - Next steps: Proposed changes will be presented to Directors for discussion



GOAL #4 Recruit, Develop and Retain Quality Employees

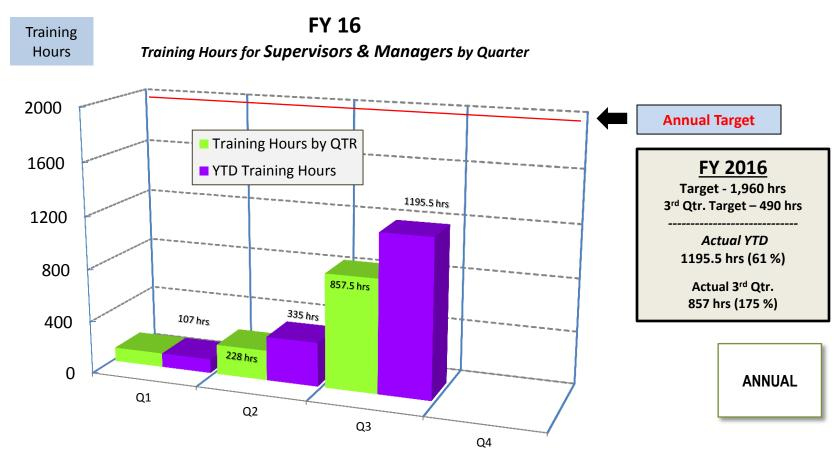
Objective 4.2: Improve Workforce Development

Tactic 4.2.1: Increase Supervisor/Manager Training to 40 hours/year

Measure: Average Hours of Training completed by Supervisors and Managers

Lead: Facilities Business Office

Balanced Scorecard Category: Internal Business Process, Learning and Growth





GOAL #4 Recruit, Develop and Retain Quality Employees

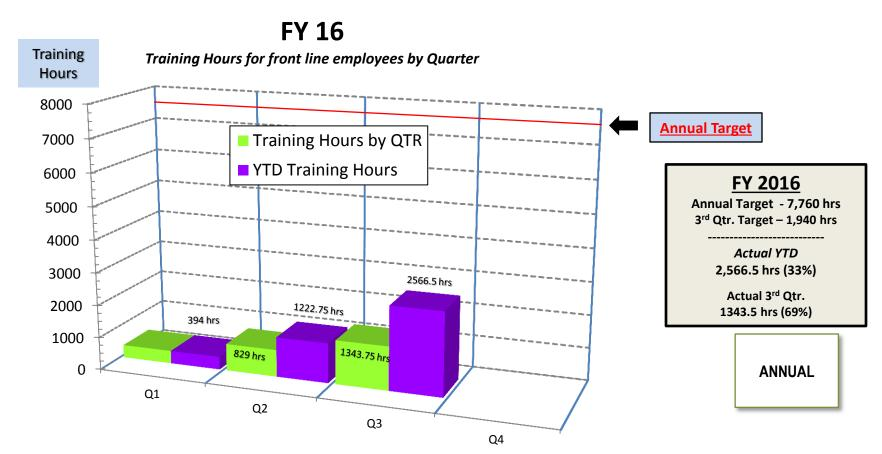
Objective 4.2: Improve Workforce Development

Tactic 4.2.2: Increase Employee Training to 20 hours/year

Measure: Average Hours of Training completed by front line employees

Lead: Facilities Business Office

Balanced Scorecard Category: Internal Business Process. Learning and Growth





GOAL #4 Recruit, Develop and Retain Quality Employees

Objective 4.3: Create and Maintain a Quality Work Environment

Tactic 4.3.1: 90% of Employees satisfied or very satisfied working in FM **Tactic 4.3.2:** 87% of Employees satisfied or very satisfied in each unit of FM

Lead: Facilities Business Office

Balanced Scorecard Category: Customer Perspective

ACTION PLAN FOR IMPROVEMENT

Survey Logistics:

- Update survey instrument based on feedback from employees (add progress bar, investigate adding a comment box after each section or field for employees to provide feedback, etc.) **TBD (based upon UI availability)**
- Discuss survey administration feasibility with Urban Institute and obtain potential scheduling timeframes January 2016;
- Next survey date TBD.



GOAL #4 Recruit, Develop and Retain Quality Employees

Objective 4.4: Improve Employee Safety

Tactic 4.4.1: Reduce the number of reportable accidents by 20%

Tactic 4.4.2: 98% of Mandatory Compliance Training completed annually

Lead: FM Wide

Balanced Scorecard Category: Innovation and Learning Perspective

February & March – Zero Accidents!!

ACTION PLAN FOR IMPROVEMENT

	Action Item	Target Date
	fforts to reduce accidents: afety Training Provided FY16 YTD – 881 hours Safety Training Taskforce (Collaborative initiative with EHS)	Ongoing
•	Arc Flash Awareness Training (Grainger, March 2016) Electrical Troubleshooting & Preventive Maintenance Electrical Safety (High Voltage & Electricians)	March 2016 June 2016
•	 Initiate Safety related activities FM Safety Committee meeting Supervisor Safety Talks (12-month topics posted to website) Safety Slogan Contest - "Safety Pays In Many Ways" 	Bi-monthly Monthly July 2016
•	 Current Stats for Accident/Incident Totals (FY16) Accidents - 6 Minor incidents - 0 	2016 FY



GOAL #4 Recruit, Develop and Retain Quality Employees

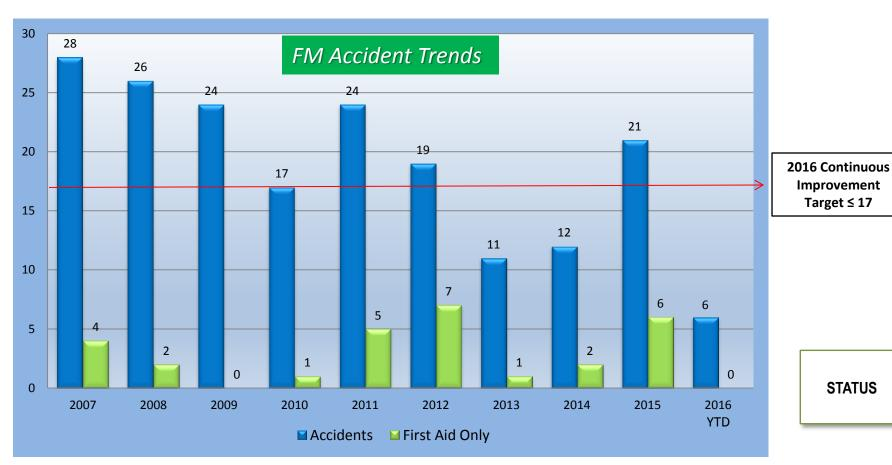
Objective 4.4: Improve Employee Safety

Tactic 4.4.1: Reduce the number of reportable accidents by 20%

Measure: Number of Reportable Accidents (Measured by Calendar Year)

Lead: FM Wide

Balanced Scorecard Category: Innovation and Learning Perspective





63

Target Date

GOAL #4 Recruit, Develop and Retain Quality Employees

Action Item

Objective 4.5: Improve Workforce Performance (Action Plan Only)

Lead: Facilities Business Office

Balanced Scorecard Category: Innovation and Learning Perspective

ACTION PLAN FOR IMPROVEMENT

FM	Acaden	ny	
•	Web 0	Content Development, working with NiCole Lynch, FM Communications Officer,	Ongoing
	for upd	ates on Learning & Development webpage.	
	_	Online training evaluation form posted to FM website	
	_	Supervisor Safety Talk (SST) topics 2016 calendar published	
	_	Commonly used FM Acronyms listing (published Feb 2016)	
	_	Training vendor sourcing & selection (as needed/as funded)	
	_	Updates to website on upcoming L & D events	
Lea	dership		
•	Hostin	g APPA leadership workshops onsite*. Level 1 completed May 2015	
	_	*APPA Leadership Academy (Level II)	Feb 2016
	_	*APPA Leadership Academy (Level III)	Mar 2016
	_	*APPA Supervisor Toolkit	June 2016
	_	APPA Leadership Academy (Level IV in FL)	Sept 2016
	-	Updates to FM Leadership Development Matrix	In Process
Tecl	nnical		
•	Worki	ng with Materials Management on RFP process to secure onsite training providers.	
	_	Electrical Troubleshooting & Preventive Maintenance	Mar 2016
	_	Interscope Plus Training (Capital & Design Services)	April 2016
	_	Electrical Safety (High Voltage & Electricians)	June 2016
	-	Investigate Apprenticeship Program	In Process



Transparency, honesty, kindness, good stewardship, even humor, work in businesses at all times.

John Gerzema

GOAL #5

Promote Good Stewardship





GOAL #5 Promote Good Stewardship

Objective 5.1: Promote Fiscal Responsibility

Tactic 5.1.1:	100% of financial accounts within budget
Tactic 5.1.2:	Increase Supplemental Funding to the Department by 10% annually
Tactic 5.1.3:	Achieve Administrative cost/GSF \pm 5% of APPA Average for Peer Institutions

Balanced Scorecard Category: Financial Perspective

ACTION PLAN FOR IMPROVEMENT

Finance/Budget:

- FY 16 Call for Divisional one-time funding completed on time; Total FM request \$2.8M; Received to date = \$1M
- Develop allocation method for training budgets;
- Holding Budget Meetings for BES and FO Departments monthly with director and quarterly with respective leadership teams; Mid-year budget reviews with FO and BES leadership teams scheduled for January 2016;
- Reinstitute capital project budget meetings with Capital team; Meetings began October 2015; Next meetings to be scheduled for January 21, 2016;
- INTERSCOPE training and refreshers provided/completed as needed; additional training provided to Materials Management for quarterly HUB report in October will be repeated in January 2016;
- Budget Memo and Instructions draft prepared for submission to AVC in late January 2016; Package distribution to be completed during week of January 18th; Training course on how to complete the spreadsheet under consideration.
- NEW: Management Process for projects managed by FO Growing area of concern regarding budget management and tracking of expenses for larger dollar (capitalized over \$5K) projects done by FO.

Supplemental Grant/Award Funding:

• Search for grant and award possibilities for Facilities Management organizations. For those grants requiring "matching funds", ensure buy-in from AVC prior to submitting proposals – thru June 2016; Currently on hold due to absence of Grants Management/Procurement specialist until February 2016;



Lead FBO

Objective 5.1: Promote Fiscal Responsibility

Tactic 5.1.1: 1	.00% of financial accounts within budget
------------------------	--

Tactic 5.1.2: Increase Supplemental Funding to the Department by 10% annually

Tactic 5.1.3: Achieve Administrative cost/GSF \pm 5% of APPA Average for Peer Institutions

Balanced Scorecard Category: Financial Perspective

ACTION PLAN FOR IMPROVEMENT

Cost Accounting – Ongoing Improvements

- Devise strategy to improve cost accounting measures within all areas of Facilities Management FY 2016
 - Improve org code usage July 2015 through June 2016; Three part org code concerns being addressed to include home org, timesheet org and pay/funding org;
 - Funding org underway with several changes made in June 2015; Additional changes are under discussion with Position Control and should be completed by September 2015. Request delayed by Position Management (Budget Office) due to bonus pay requirement and strategic increase initiative; Anticipate completion of submitted changes January 2016;
- Review monthly position control reports to ensure that positions/budgets are appropriately aligned. 15th of each month;
- Need for an entry-level accountant position for FY 16 to improve and monitor use of account codes across FM; Position will assist in the areas of reporting; monitoring and management; Key component for FBO organizational structure and succession planning, as well;
- APPA Survey Cost data gathered and reviewed by AVC; Survey completed on time.



GOAL #5 Promote Good Stewardship

Objective 5.1:

Promote Fiscal Responsibility

Tactic 5.1.2:

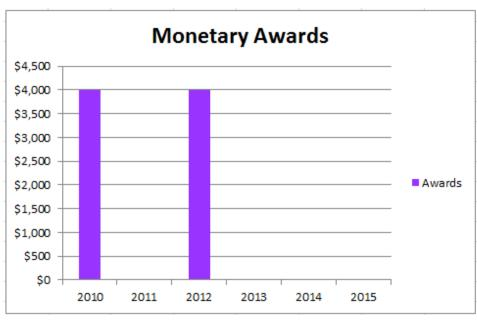
Increase Supplemental Funding to the Department by 10% annually

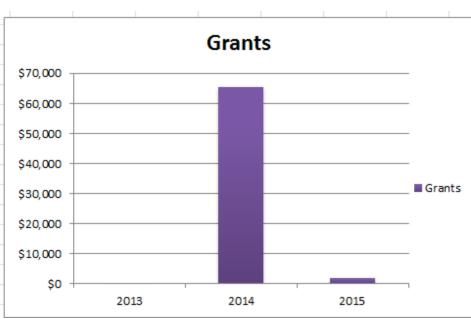
Measure:

Percent increase in supplemental funding

Lead: Facilities Business Office

Balanced Scorecard Category: Financial Perspective





ANNUAL

GOAL #5 - Promote Good Stewardship

Objective: 5.1: Promote Fiscal Responsibility

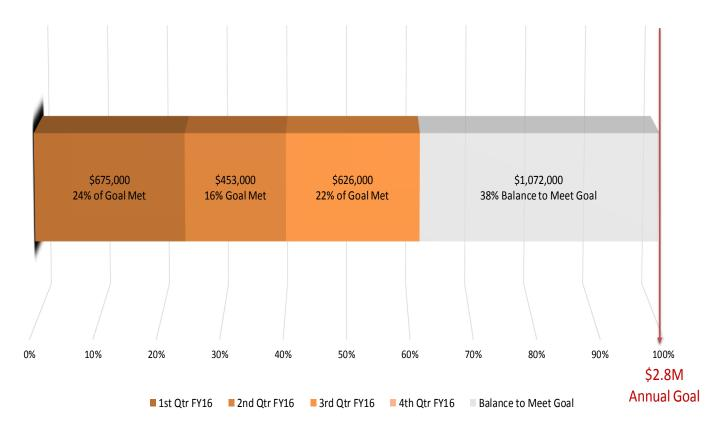
Tactic: 5.1.7: All Receipt Supported Funds Accounts have a positive balance at the end of the fiscal year

Measure: Dollars in account at end of fiscal year

Lead: Facilities Operations

Balance Scorecard: Financial Perspective

Dollars in Account at End of Fiscal Year







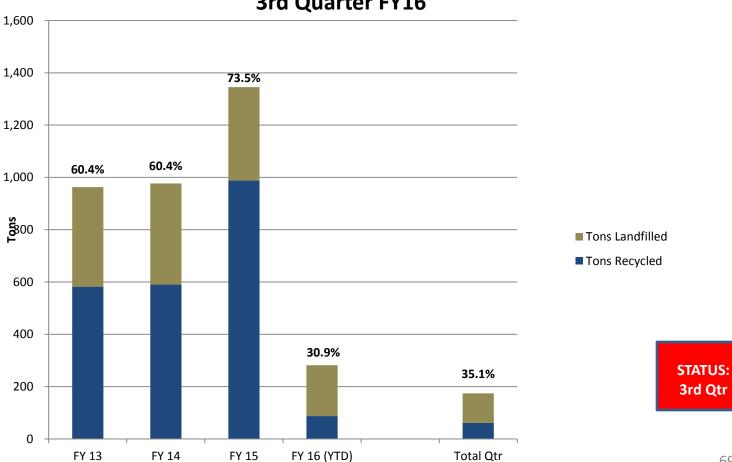
Objective 5.2: **Develop a Sustainable Campus**

Tactic 5.2.1

Increase Recycling of Construction and Demolition Materials on Capital Projects to 80% of Total C&D Waste Measure: Pounds of C & D Waste Recycled divided by Total Pounds of C & D Waste

Balanced Scorecard Category: Innovation and Learning Perspective

Construction & Demolition Debris Diversion 3rd Quarter FY16





Lead Recycling

GOAL #5 – Promote Good Stewardship

Objective 5.2 Develop a Sustainable Campus

Objective 5.2.2 Increase Percent of Solid Waste diversion on Campus to 45% by 2018




Waste Reduction and Recycling

Actions Complete

- Continuing work with HRL to increase recycling rates in residence halls.
- Continuing training new C&D Coordinator.
- Planned Spring Campus Cleanup, Tree Planting, and Earth Day.
- Departmental training waste audits on our Recycling roll-offs at ReCommunity (February 15 – this resulted in a 50% decrease of our \$\$/per ton)
- Increase social media presence Twitter, Facebook, Instagram strong effort to post every day (every other day at the least).
- Well on our way to completing our storage structure for universal waste!!!!

4th Quarter Actions Planned

- Begin using our universal waste storage building.
- Continue work on increasing social media presence Twitter, Facebook, Instagram.
- Place about 25 recycling bins in housing quads (continue working with HRL to pair up all trash and recycling bins)
- Increase education component beginning with HRL and creating signage to place this summer.
- Continue work on long-term recycling plan.

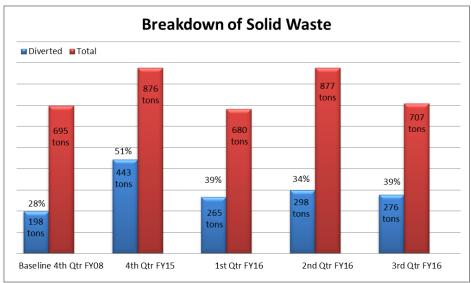


Tactic 5.2.2

Increase Percent of Solid Waste Diversion on Campus to 45% by 2020 Measure: Pounds of Solid Waste Recycled, composted and reused Annually divided by Total Solid Waste

Balanced Scorecard Category: Innovation and Learning Perspective







^{*}Notable increase in 4th quarter due to a Grounds project in May that removed tons of dirt from campus.



Lead Facilities Planning

GOAL #5 – Promote Good Stewardship

Objective: 5.2: Develop a Sustainable Campus

Tactic 5.2.3: Achieve silver rating on the Sustainability Tracking and Reporting System (STARS) NLT end of FY 16.

Measure: STARS points to achieve silver rating

Lead: Facilities Planning

Balanced Scorecard Category: Innovation and Learning Perspective

ACTION PLAN

- Assess additional actions for achieving STARS Silver (completed documentation actions only).
- Uploading information to STARS Website with help from Planning Temp
- Submit for rating by end of fiscal year.

STATUS

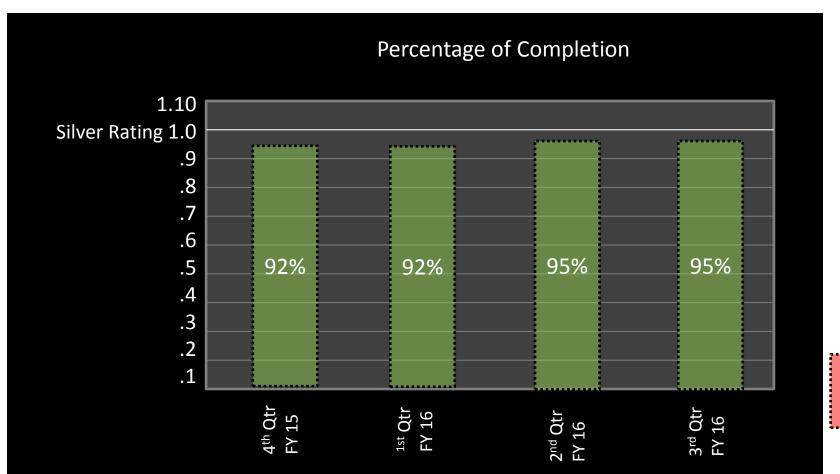
Objective: 5.2: Develop a Sustainable Campus

Tactic 5.2.3: Achieve silver rating on the Sustainability Tracking and Reporting System (STARS) NLT end of FY 16.

Measure: STARS points to achieve silver rating

Lead: Facilities Planning

Balanced Scorecard Category: Innovation and Learning Perspective





Lead Facilities Planning

GOAL #5 – Promote Good Stewardship

Objective: 5.2: Develop a Sustainable Campus

Tactic 5.2.4: Implement 60% of the Campus Sustainability Plan best practices NLT end of FY 16.

Measure: Percent of Campus Sustainability Plan best practices implemented

Lead: Facilities Planning

Balanced Scorecard Category: Innovation and Learning Perspective

ACTION PLAN

- Apply 7 themes for implementing best practices:
 - 1. Assessment (June STARS Submission)
 - 2. Faculty Development for Curriculum (May Workshop for Faculty)
 - Campus as a Laboratory (CGI: \$28k for studies underway, supplies)
 - 4. Outreach Communications (Website development; CGI: \$5k for signs)
 - 5. Design Standards
 - CGI: biking, water, recycling; completed \$56k underway)
 - CFAT: \$64k for car-charging stations, ordered equipment
 - 6. Standard Operating Procedures (CFAT \$15k and CGI \$15k for EV monitoring)
 - 7. Purchasing Practices (Need to start new Task Force)
- Estimated 63% of best practices implemented by (>60% in July 2015; COMPLETED):
 - Continue: In-house certifications (e.g. Green Office)

STATUS

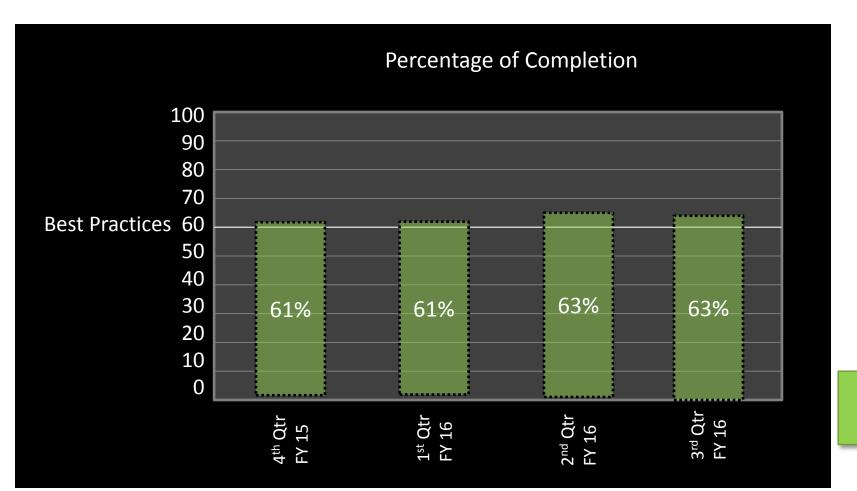
Objective: 5.2: Develop a Sustainable Campus

Tactic 5.2.4: Implement 60% of the Campus Sustainability Plan best practices NLT end of FY 16.

Measure: Percent of Campus Sustainability Plan best practices implemented

Lead: Facilities Planning

Balanced Scorecard Category: Innovation and Learning Perspective



STATUS

Objective5.3Conserve Natural ResourcesTactics5.3.1Decrease Energy Usage 40% by FY2025

ACTIONS TO REDUCE CAMPUS ENERGY USAGE

- Continue retro-commissioning program
 - Cameron, McEniry, & Smith started
- Exterior Lighting upgrades to LED
 - Street light replacements Complete
 - Replacing building mounted HID's
 - Pedestrian Lights to be replaced as funds become available start with campus core.
- New Goal of 40% reduction by 2025

Lead Capital

GOAL #5 – Promote Good Stewardship

Objective 5.3 Conserve Natural Resources

Tactics 5.3.1 Decrease Energy Usage by 40% by FY2025

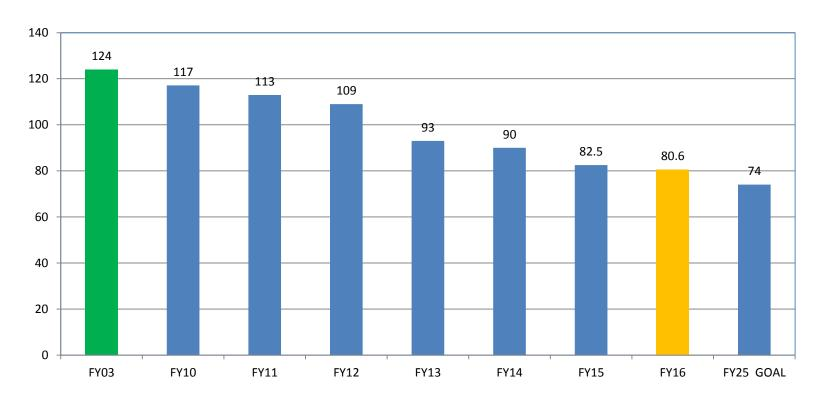
Measure: BTUs/GSF/Year consumed on campus

Balanced Scorecard Category: Financial Perspective

CAMPUS ENERGY USAGE Kbtu/GSF

Base Year FY 2003 Current Reduction 35% System Goal of 40% by 2025





Lead Capital

GOAL #5 – Promote Good Stewardship

Objective 5.3 Conserve Natural Resources

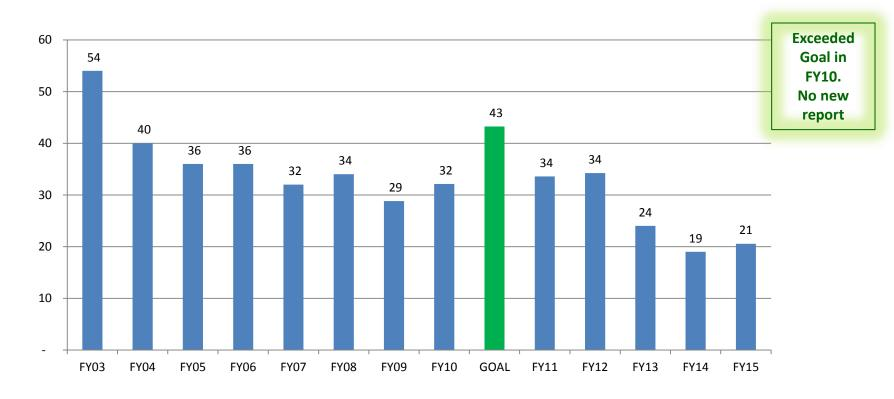
Tactics 5.3.2 Decrease Water Usage by 20% by FY2010

Measure: Gallons/GSF/Year consumed on campus

Balanced Scorecard Category: Financial Perspective

Still need to reduce water usage to help preserve valuable resources

Goal 43 Gal/GSF Actual 21 Gal/GSF STATUS



Objective 5.4: Improve Historically Underutilized Businesses (HUB) Participation

Tactic 5.4.1: 12% HUB participation on 80% of Capital Projects **Tactic 5.4.2:** 5% African American Participation on Capital Projects

ACTION PLAN

- Hosted Construction Meet & Greet March 10, 2016
- Establish project specific participation goals for single prime projects
 - 20% goal for RDH; obtained 46%
- Challenge GCs to obtain 25% or better participation on CMAR projects
- Review GFE documentation for compliance before 1st tier subcontracts are awarded on CMAR projects
- Work with internal/external groups to identify skilled HUB contractors
- Work with GA/SCO/DOA to ensure HUB information is accurately reflected in InterscopePlus
- Work with SCO to revise new Prequalification Policy

GOAL #5 – Promote Good Stewardship

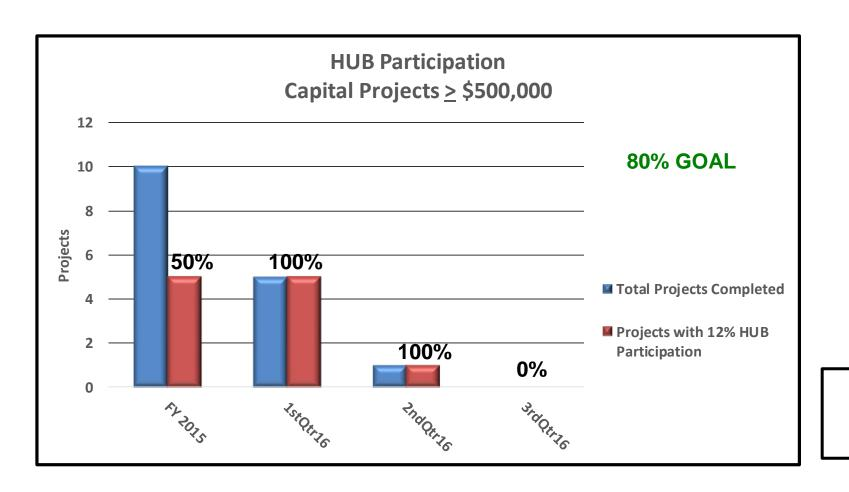
Objective: 5.4: Improve Historically Underutilized Businesses (HUB) Participation

Tactic 5.4.1: 12% HUB participation on 80% of Capital Projects

Measure: Number of Individual Capital Projects achieving 12% HUB participation divided into Total Projects Completed

Lead: Capital Projects

Balanced Scorecard Category: Financial Perspective



Lead Capital

NO STATUS

GOAL #5 – Promote Good Stewardship

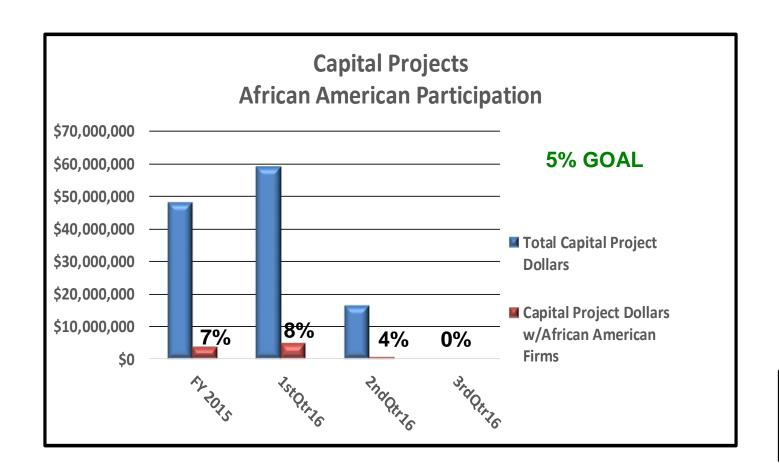
Objective: 5.4: Improve Historically Underutilized Businesses (HUB) Participation

Tactic 5.4.2: 5% African American Participation on Capital Projects

Measure: Total Capital Dollars awarded to African American Contractors divided by Total Contract Dollars

Lead: Capital Projects

Balanced Scorecard Category: Financial Perspective



NO STATUS

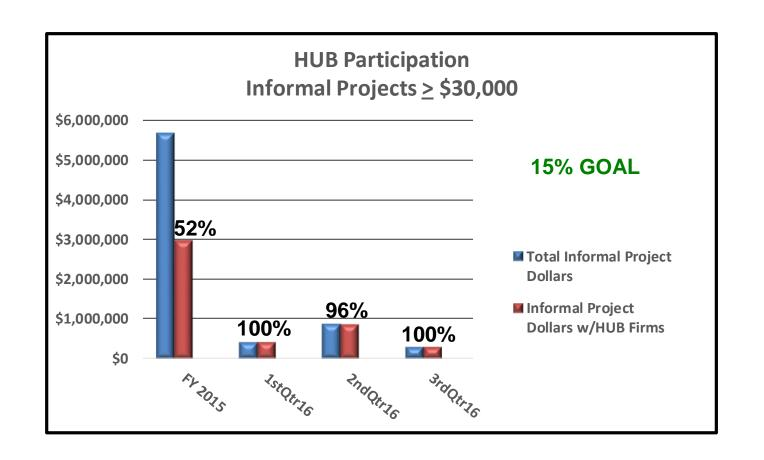
GOAL #5 – Promote Good Stewardship

Objective: 5.4: Improve Historically Underutilized Businesses (HUB) Participation Tactic 5.4.3: 15% overall HUB participation on Informal contracts \$30,000 and above

Measure: Total Informal Contract Dollars awarded to HUB Contractors divided by Total Contract Dollars

Lead: Capital Projects

Balanced Scorecard Category: Financial Perspective





GOAL #5 – Promote Good Stewardship

Objective: 5.4: Improve Historically Underutilized Business (HUB) Participation

Lead: Design Services

Balanced Scorecard Category: Financial

Tactic 5.4.4: 13% overall HUB participation on informal projects below \$30,000 including 3% African American

Measure: Total Percentage of HUB participation on all Informal Projects below \$30,000 (Construction only) divided by Total Contracts

Tactic 5.4.5: 3% African American participation on Informal projects below \$30,000

Measure: Total African American contract dollars (Construction only) divided by Total Contract Dollars

ACTION PLANS FOR IMPROVEMENT

NEW IMPROVEMENTS

Ben Amanda Caudle schedules initial meetings with African American Contractors

Recent Meetings with African American Contractors:

- ♦ KID Construction Co. General Contractors Kevin Burns
- ♦ Benet Electrical Electrical Contractor Marvin B. Tyler
- ♦ MORCON QUALITY CONSTRUCTION Myron Ross
- Benet Electrical has been recently used by David Daignault

ONGOING IMPROVEMENTS

- ➤ Design Team continue to review and discuss HUB contractors and vendors at our Design Services weekly meetings.
- ➤ All Coordinators are encouraged to reach out to new vendors for work on our Under \$30K projects.



GOAL #5 – Promote Good Stewardship

Current Status 47.9% Annual Goal 13.0% QTR 3 Status 60.4% Lead -Design Services

Objective: 5.4: Improve Historically Underutilized Business (HUB) Participation

Lead: Design Services

Balanced Scorecard Category: Financial

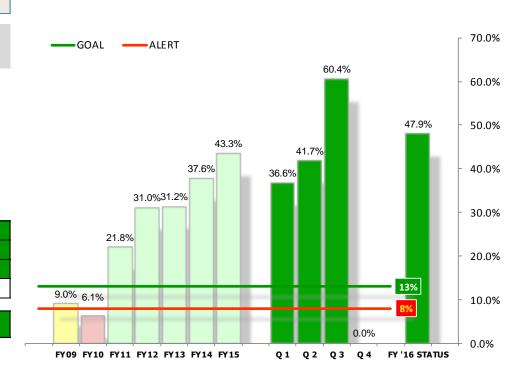
Tactic 5.4.4: 13% overall HUB participation on informal projects below \$30,000 including 3% African American

Measure: Total Percentage of HUB participation on all Informal Projects below \$30,000 (Construction only) divided by Total Contracts

13% Overall HUB Participation Informal Projects Below \$30,000

QUARTERLY Value of Contracts H.U.B. **HUB Total** Contribution under 30K REVIEW FY09 996,756 \$ 89,479 9.0% FY10 1,452,202 88,703 6.1% 3,924,102 21.8% FY11 857,125 2,878,027 891,793 FY12 31.0% FY13 2,891,003 902,065 31.2% FY14 1,863,533 700,603 37.6% FY15 2,655,882 \$ 1,150,394 43.3% Q 1 455,156 166,732 36.6% 472,858 Q 2 197,068 41.7% Q 3 643,677 388,769 60.4% Q 4 \$ 0.0% 47.9% \$ 1,571,691 752,569 FY '16 STATUS

13% Overall HUB Participation - Summary Graph



GOAL #5 – Promote Good Stewardship

Current Status 3.3%

Annual Goal 3.0%

QTR 3 Status 0.0%

Lead -Design **Services**

Objective: 5.4: Improve Historically Underutilized Business (HUB) Participation

Lead: Design Services

Balanced Scorecard Category: Financial

Tactic 5.4.5: 3% African American participation on Informal projects below \$30,000 Total African American contract dollars divided by Total Contract Dollars Measure:

3% African American Participation Informal Projects Below \$30,000

QUARTERLY Value of Contracts African Am. African Am. Total **REVIEW** under 30K Contribution FY09 \$ 40,894 4.1% 996,756 FY10 1,452,202 73,987 5.1% 2.0% FY11 3,924,102 \$ 77,377 2.878.027 46,475 FY12 \$ 1.6% 2,891,003 FY13 115,219 4.0% 1,863,533 FY14 103,513 5.6% FY15 2,655,882 46,795 1.8% \$ Q 1 455,156 1,250 0.3% 472,858 Q 2 29,820 6.3% Q 3 \$0.00 \$0.00 0.0% Q 4 0.0% 928,014 3.3% **FY16 STATUS** 31,070

3% African American Participation – Summary Graph

