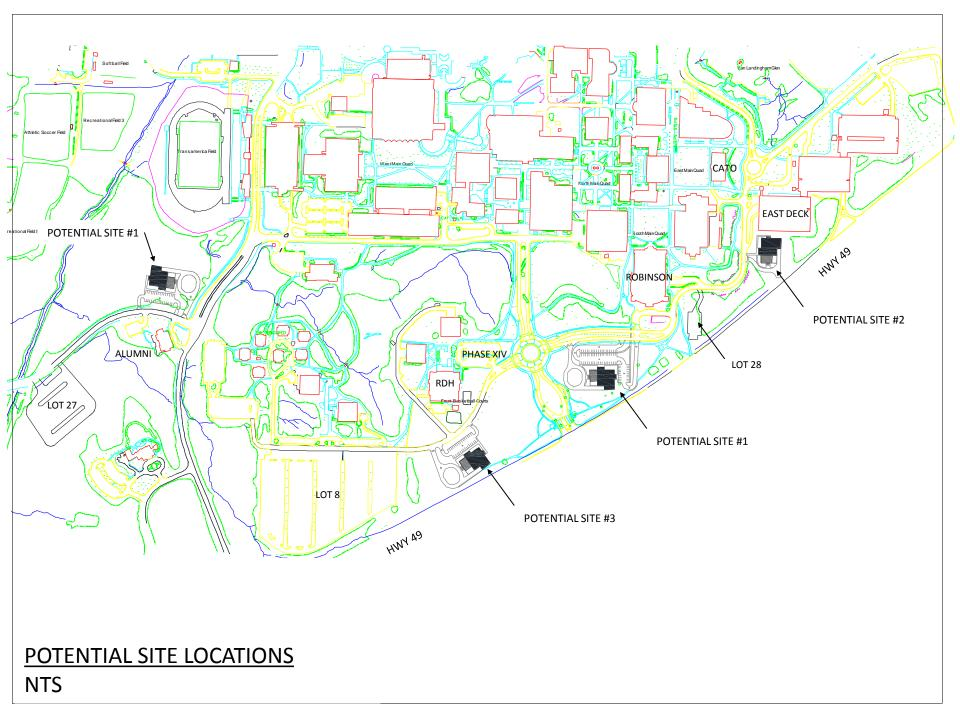
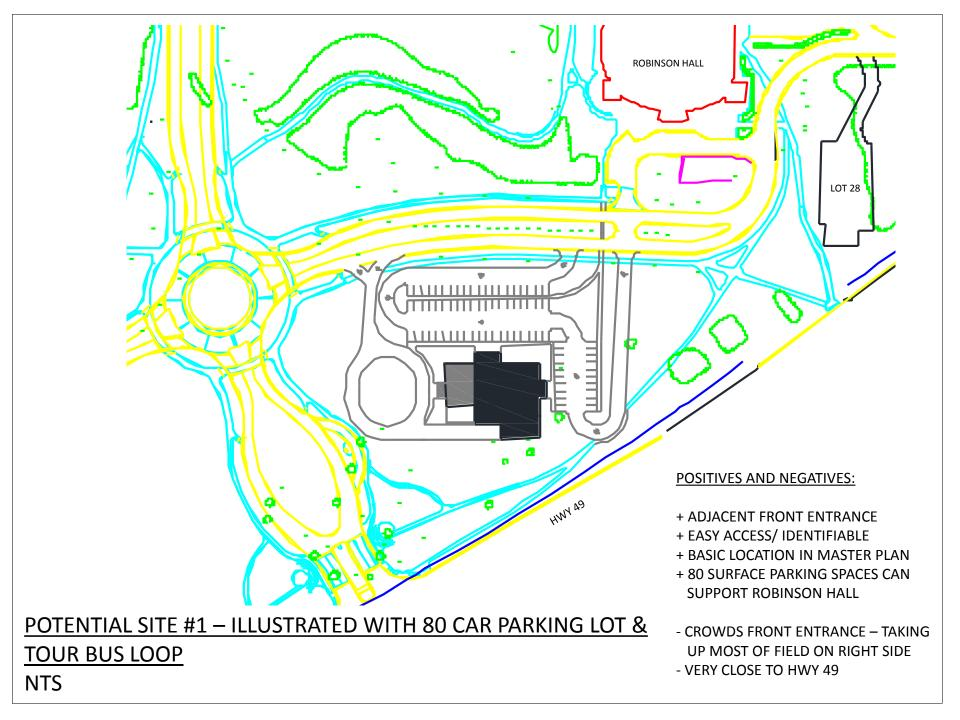
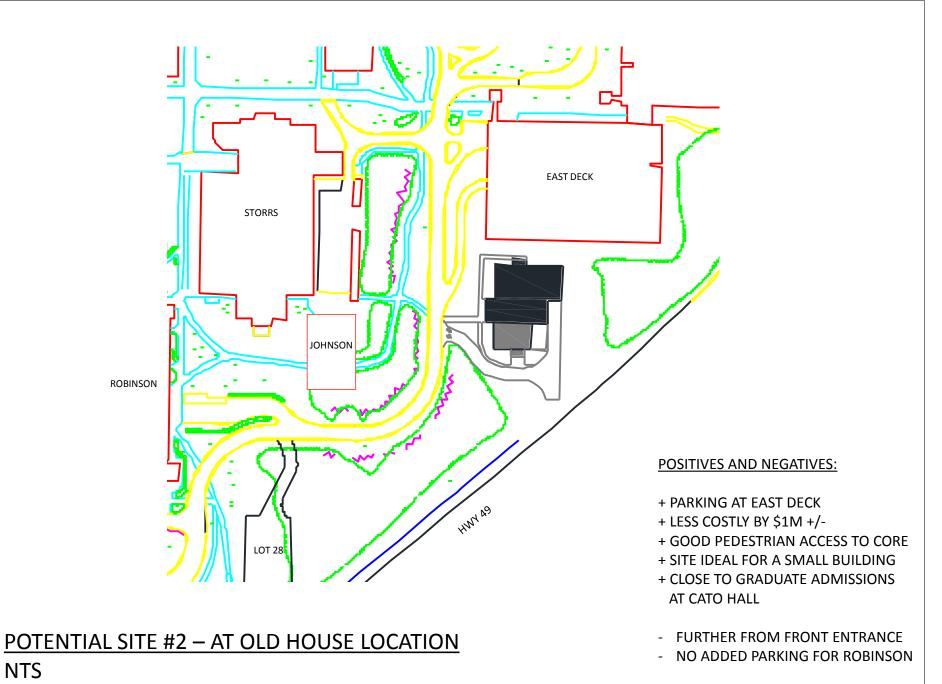
PROPOSED ADMISSIONS CENTER



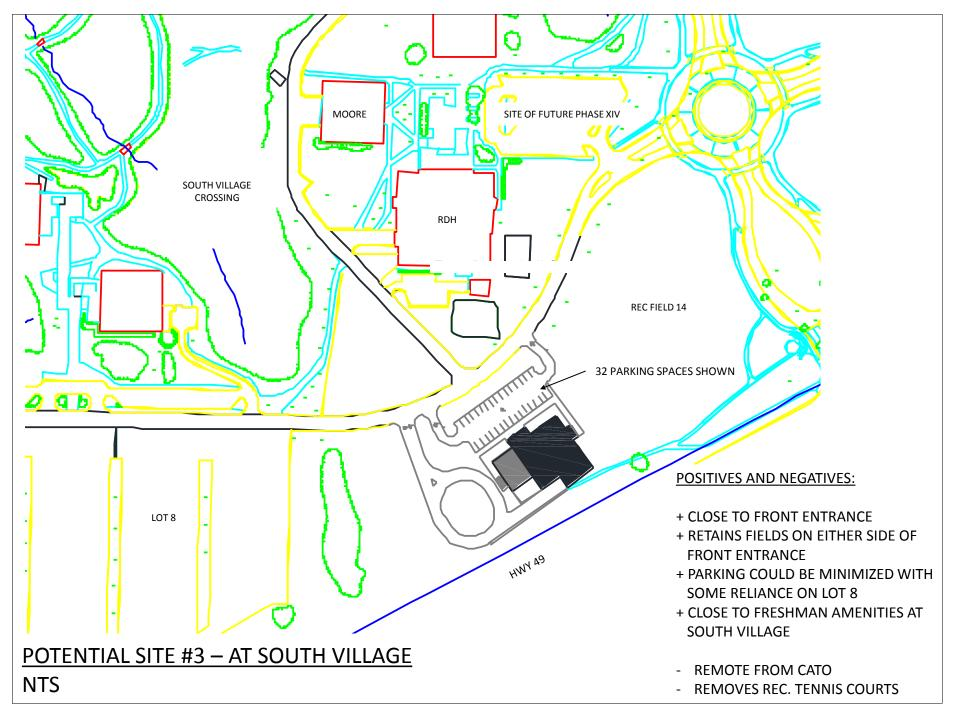
May 22, 2015
Chris Gilbert, Director Facilities Planning

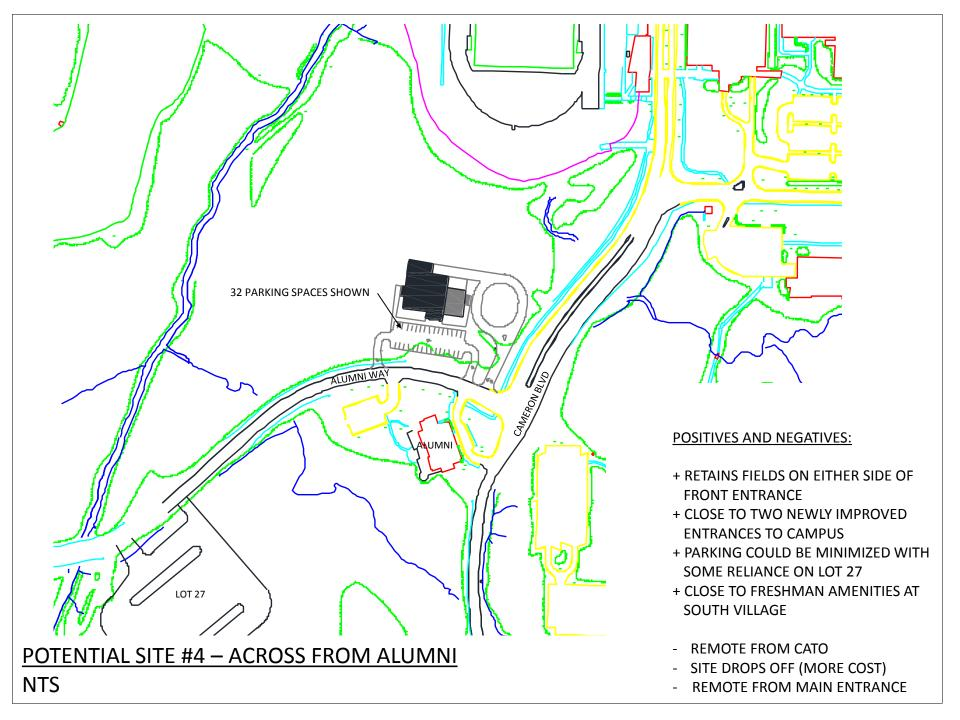


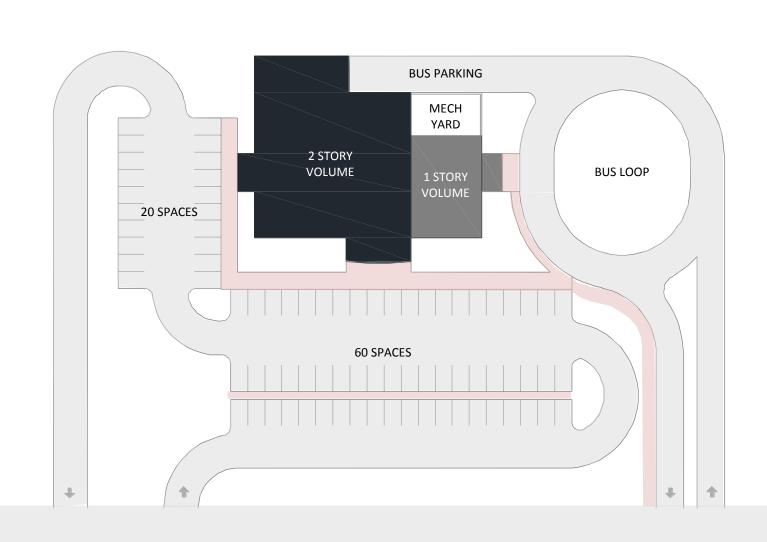




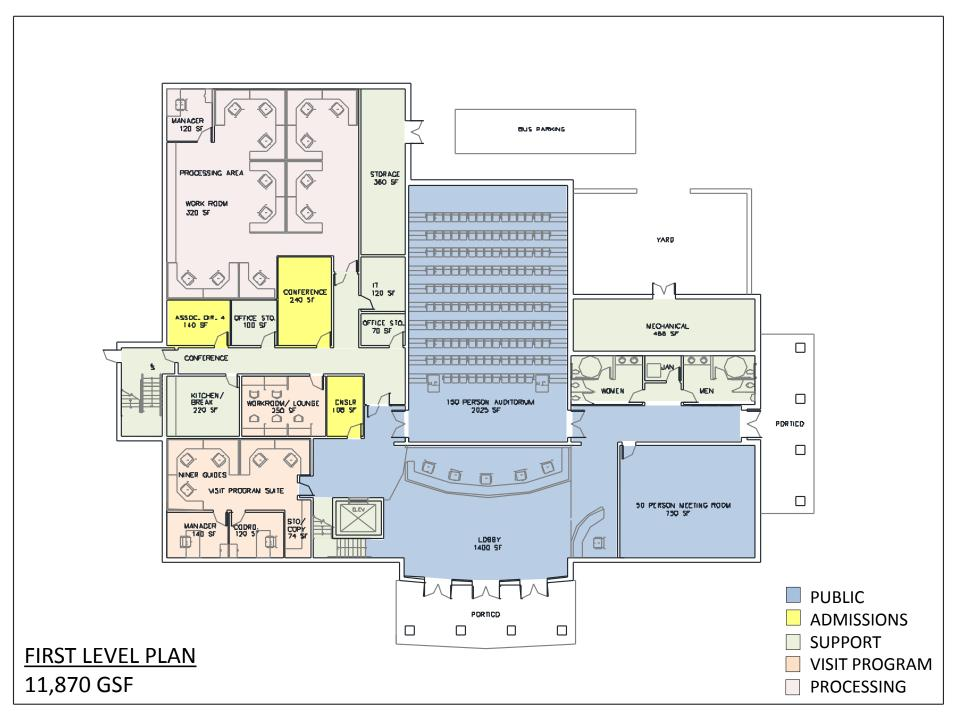
NTS

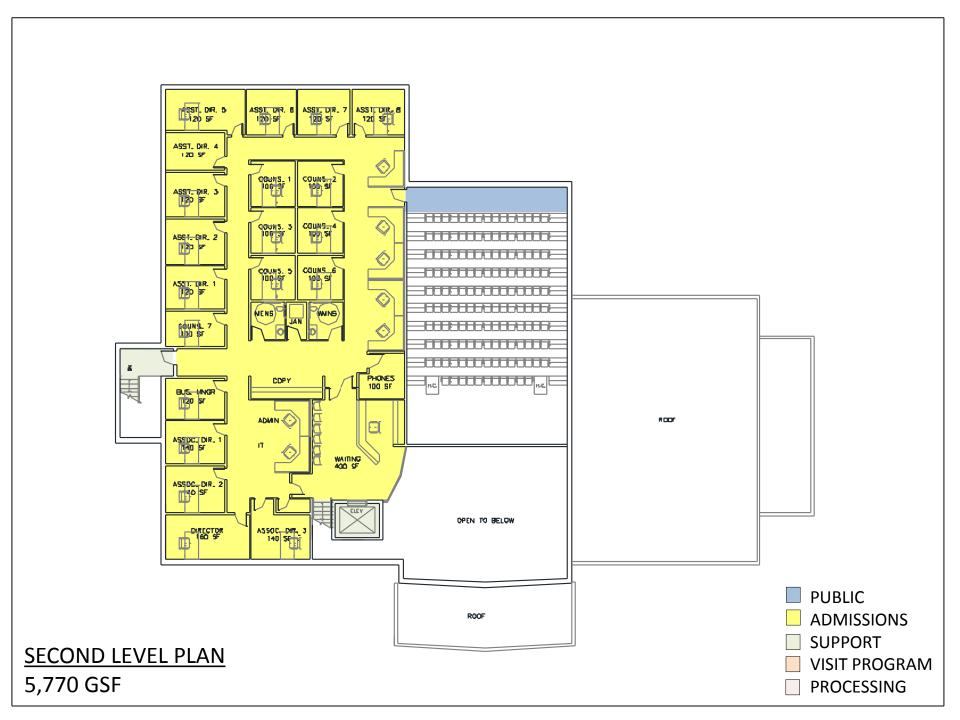






SITE PLAN W/ 80 PARKING SPACES NTS







ROBINSON HALL

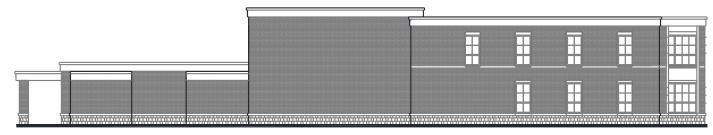


ADMISSIONS CENTER

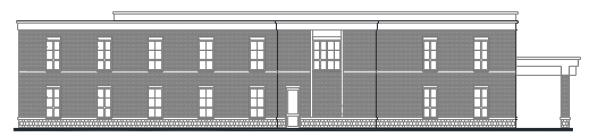
VERNACULAR/ CONTEXT



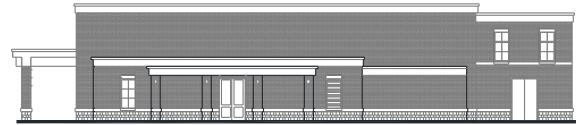
FRONT ELEVATION



REAR ELEVATION



LEFT ELEVATION



RIGHT ELEVATION NTS

ELEVATIONS

DRA	FT PROGRAM			
		Area		
Qty	Room Description	(ft²)	Notes	SF Totals
	PUBLIC	• •		
1	Administration/Receptionist	1.600	5-6 desks/waiting area	1,600
	Auditorium		150 seat, tiered	2,250
	Meeting Room	750	50 seat	750
-	VISIT PROGRAM SUITE	750	30 scat	750
1		140		140
	Manager	140		140
	Coordinator	120		120
	Graduate Assistant	80	cubes/work study	160
5	Niner Guides	80	cubes	400
1	Storage	120		120
1	Workroom	400	lounge, 4-5 workstations,	
			tables/chairs	400
	ADMISSIONS SUITE			
1	Receptionist	400	waiting area 6-8 seats	450
1	Director	160		160
4	Associate Director	140		560
1	IT	100		100
1	Admin/Business	100		100
	Business Manager	100		100
	Phones	100		200
	Transfer Credit	100		300
	Admin/Business	100		200
	Counselor	100		800
	Assistant Director	120		1,080
1	Storage	100		100
	PROCESSING AREA	420		400
	Manager	120	0.5.11.01	120
	Processor and Student Workers	80	Configurable Cubes	800
1	Work Room	320	processing area, tables, cabinetry	320
1	SUPPORT SPACES	240		240
	Kitchen Storage	240		480
	IT closet	120		120
	Conference Room	240	16 seats	240
1	Comerciale Room	240	10 3000	240
	ADMISSIONS AND VISITORS CENTER			12,410
	The state of the s			12,710
	CIRCULATION, TOILETS,			
	MECHANICAL, etc			5,585
	,			
	TOTAL ADMISSIONS AND VISITORS			
	CENTER			17,995

DRAFT ESTIMATE OF PROBABLE COST*	
BUILDING:	
Construction Costs @ \$350/ SF	\$6,298,075
Soft Costs	\$1,889,423
Sub-Total	\$8,187,498
PARKING: **	
Site Work and 80 space surface lot construction cost	\$822,000
Soft Costs	\$246,600
Sub-Total	\$1,068,600
Total	\$9,256,098

- * Estimated costs will vary dependent on site and amount of parking built.
- ** Parking costs based on costs of lot 27

PROGRAM & ESTIMATE OF PROBABLE COSTS